
# Adva agons Dungeon COMPUTER PRODUCT





@1989 TSR, Inc. @1989 Strategic Simulations, Inc.

All rights reserved

Fantasy Role-Playing Epic, Vol. II



STRATEGIC SIMULATIONS, INC.

### LIMITED WARRANTY

SSI MAKES NO WARRANTIES, EITHER EXPRESS OR IMPLIED, WITH RESPECT TO THE SOFTWARE PROGRAM RECORDED ON THE DISKETTE OR THE GAME DESCRIBED IN THIS RULEBOOK, THEIR QUALITY, PERFORMANCE, MERCHANTABILITY OR FITNESS FOR ANY PARTICULAR PURPOSE. THE PROGRAM AND GAME ARE SOLD "AS IS." THE ENTIRE RISK AS TO THEIR QUALITY AND PERFORMANCE IS WITH THE BUYER. IN NO EVENT WILL SSI BE LIABLE FOR DIRECT, INDIRECT, INCIDENTAL, OR CONSEQUENTIAL DAMAGES RESULTING FROM ANY DEFECT IN THE PROGRAM OR GAME EVEN IF SSI HAS BEEN ADVISED OF THE POSSIBILITY OF SUCH DAMAGES. (SOME STATES DO NOT ALLOW THE EXCLUSION OR LIMITATION OF IMPLIED WARRANTIES OR LIABILITY FOR INCIDENTAL OR CONSEQUENTIAL DAMAGES, SO THE ABOVE LIMITATION OR EXCLUSION MAY NOT APPLY TO YOU.)

ADVANCED DUNGEONS & DRAGONS, AD&D, FORGOTTEN REALMS, and the TSR logo are trademarks owned by and used under license from TSR Inc., Lake Geneva, WI. USA

Copyright ©1989 Strategic Simulations, Inc. All Rights Reserved. Copyright ©1989 TSR, Inc. All Rights Reserved.

This handbook, any other accompanying printed material and the computer programs, on the accompanying floppy disks or cassettes, described herein, are copyrighted and include proprietary information belonging to SSI, Inc. and TSR, Inc. No one is permitted to give or sell copies of this handbook, any other accompanying printed material and the computer programs, on the accompanying floppy disks or cassettes or listings of the programs on the disks or cassettes to any person or institution except as provided for by written agreement with TSR, Inc. No one may copy, photocopy, reproduce, translate or reduce to machine readable form this handbook or any other accompanying printed material, in whole or in part, without the prior written consent of TSR, Inc.

Any person/persons reproducing any portion of this program for any reason, in any media, shall be guilty of Copyright violation and subject to the appropriate civil or criminal legal action at the discretion of the copyright holder(s).

### **Questions or Problems?**

If you encounter a disk or system related problem, you can contact the WizardWorks Technical Support Staff at (612) 559-5301 between 9:00 a.m. and 4:00 p.m. Central Time, Monday through Friday, holidays excluded.

We cannot give game playing hints through the Technical Support Number. If you need game hints, clue books can be ordered by returning the form included with the package.

#### TABLE OF CONTENTS

INTRODUCTION	1 1 2
CHARACTERS AND THE PARTY The Six Player Races in Curse of the Azure Bonds Ability Scores Character Classes Alignment Creating a Party of Characters Non-Player Characters (NPCs) Viewing the Character Screen	
ADVENTURE MENU	
CAMP	
CIVILIZATION	12
ENCOUNTERS	13
COMBAT	14
MAGIC	
THE SPELLS  First Level Clerical Spells  Second Level Clerical Spells	18
Second Level Clerical Spells	
Fourth Level Clerical Spells	
Fifth Level Clerical Spells	
First Level Druid Spells	
First Level Magic-User Spells	20
Second Level Magic-User Spells	
Third Level Magic-User Spells	
Fourth Level Magic-User Spells	
Fifth Level Magic-User Spells	
APPENDICES	
Range of Ability Scores by Race	
Maximum Level Limits by Race, Class, and Prime Requisite	
Armor and Weapons Permitted by Character Class	
Weapon List	
Armor List	
Table of Experience Per Level	
Glossary of AD&D Game Terms and Computer Terms	







### INTRODUCTION

Welcome to the official ADVANCED DUNGEONS & DRAGONS' computer product, Curse of the Azure Bonds, a forgotten realms™ fantasy roleplaying epic. This adventure game is based on the rules and background created by TSR, Inc. and a storyline created especially for this game.

The Curse of the Azure Bonds adventure begins in the frontier city of Tilverton on the border between the great kingdom of Cormyr and the scattered settlements of the Dalelands. The characters begin as experienced adventurers who have been ambushed, captured, and cursed with five magical bonds.

Each bond is an azure-blue symbol imprinted just under the skin of each character's swordarm. These bonds have dangerous magical powers that can take control of the character's actions. The character's quest in Curse of the Azure Bonds is to search the Realms for the source of the bonds and rid themselves of the bonds' terrible curse.

#### WHAT COMES WITH THIS GAME

In addition to the game disks, these items come with the game.

This is the rule book. Refer to this book to answer questions regarding game play.

The adventurers journal contains background information and an introduction to the forgotten realms game world. The journal also includes maps, rumors, and stories that may be true or false. Confirm the true rumors and expose the false ones during the game.

The quick start card explains how to start the game, make menu choices, and indicate items using the computer. It also shows how to get right into the game without having to read through the rules.

The translation wheel provides code letters used throughout the game. The translation wheel can also be used to translate Elvish and Dwarvish runes into English letters.

The translation wheel has four parts:

Espruar (Elvish) runes are printed around the outside rim of the translation wheel.

Dethek (Dwarvish) runes are printed on the rim of the inside, moveable part of the wheel.

Three paths spiral out from the center of the wheel. The paths are identified graphically as:

Six holes, numbered 1 to 6, are under each path. Code letters are read through the holes under the paths.


Use the translation wheel when the program displays an Espruar rune, a Dethek rune, a number, and a path symbol. Match the runes at the outside of the translation wheel. Enter the code letter showing in the hole next to the number under the path symbol.

The translation wheel can also be used to translate a Dethek or Espruar rune to an English letter. Match the rune with the tab that says 'Translate From Dethek' or 'Translate From Espruar' on one of the outer rings of the wheel. Read the English letter on the inside ring under the .... path where it says 'To English.'

#### **GETTING STARTED QUICKLY**

Use the instructions on the quick start card and the saved game provided to begin playing Curse of the Azure Bonds. Use these rules to answer any questions during play.

The party has two main objectives at the beginning of the game: to equip itself for action and to find out about the azure



The Ruined City of Yulash

bonds. Read the first journal entry in the adventurers journal. Go to the shop to buy equipment. Go to the hall and train any characters from Pool of Radiance or Hillsfar who have enough experience to go up a level. Talk to the high priest of the temple, the sage, and the bartender to get information. Then move through the town and check for clues to the source of the party's curse.

#### TRANSFERRING CHARACTERS FROM POOL OF RADIANCE AND HILLSFAR

Curse of the Azure Bonds will accept characters that were created in Pool of RADIANCE and in HILLSFAR. The game will also accept characters that were created in Pool of RADIANCE OF IN CURSE OF THE AZURE BONDS and who adventured in HILLSFAR.

Remove characters from Pool of Radiance or Curse of the Azure Bonds adventuring parties before transferring them between games. Use the add character to party command on the Party Creation Menu to transfer the character.

To transfer a character that was originally generated in Pool of RADIANCE or in Curse of THE AZURE BONDS, and then adventured in

HILLSFAR, requires saved game files from both the original game and from HILLSFAR. Refer to the quick start card for additional information.

#### THE LAYOUT OF THE RULES

Each section of the rules describes how to manipulate the game using the menus on the screen. Choose commands from the menus according to the instructions on the quick start card.

The concept of the "active character" is central to the game. The active character is highlighted on the display. Commands that affect a single character affect only the active character. Commands that affect the whole party do not require an active character.

In combat the active character is chosen automatically according to the character's initiative. At other menus, the active character may be changed before choosing any commands.





All commands are menu based. If a command affects the whole party, choose the command as listed in the quick start card. If the command affects one character, make that character active and then choose the command.

Example: To look at a character's items, indicate the character, choose the view command, and then choose the items command. The computer displays a list of the character's items and their readied status for combat.

Menus are displayed either vertically or horizontally. Use vertical menus to chose the active character or to choose a thing to act upon, such as an item or spell. If there are more choices than will fit on the screen at one time, change pages using the next and prev commands (or the Pg Up and Pg Dn keys.)

Horizontal menus list commands that the character can do or that can be done to the character. When space permits, each horizontal menu is preceded by the menu title. This is set off by a colon and is not an option on the menu. In the rules, menus are shown with their title and each command. As an example, the Camp Menu contains commands for save, view, magic, rest, alter, fix, and exit. It is shown as:

#### Camp Menu:

CAMP: SAVE VIEW MAGIC REST ALTER FIX EXIT

#### POINTS OF VIEW

Curse of the Azure Bonds uses four different points of view: 3-D, area, overland, and combat.

**3-D** appears in town, underground, or in any other built-up area. This view shows the surrounding area in the direction the party is facing. Rotate the party's facing using the

directional controls. The screen displays N,S,W,E (North, South, West, and East) to represent the direction the party is facing. Many 3-D areas are 16 squares by 16 squares in size.

**Area** provides an overhead view of the party's surroundings. Choose the area command from the Adventure Menu to view the surroundings. The view shows the position of major obstructions such as walls, trees and water. A cursor shows the party's position. The area view can only be accessed while in 3-D.

**Overland** displays a map of the area of the FORGOTTEN REALMS where CURSE OF THE AZURE BONDS takes place. A cursor shows the party's current location. The map on the back cover shows the same map with the major locations named. To move in the overland, choose a destination and choose how the party will travel.

**Combat** occurs any time the party fights monsters. In combat, each character and monster is displayed with an individual icon. The battlefield terrain is based on the area the party was in before combat begins. See the combat section for details on how combat operates.

### CHARACTERS AND THE PARTY

Characters accomplish quests in the Forgotten Realms. The characters are differentiated by their race, ability scores, and class. A party of several characters is needed to accomplish the quests in Curse of the Azure Bonds. A party should have a balanced mix of characters with different classes and races.

# THE SIX PLAYER RACES IN CURSE OF THE AZURE BONDS

The Range of Ability Scores by Race chart lists each player race's limits on ability scores. The Maximum Level Limits by Race, Class, and Prime









Requisite chart lists each player race's limits on available character classes and maximum level. Non-human characters can combine character classes. Non-human characters may also have additional special abilities. Human characters can be dual-class characters.

**Dwarves** are a cunning race of sturdy workers and craftsmen. They are especially resistant to magic and poison and can see in the dark using infravision. During combat, Dwarves receive bonuses when attacking man-sized giant-class creatures and are adept at dodging the attacks of larger giant-class creatures. Dwarves can be fighters, thieves, and fighter/thieves.

**Elves** are a tall, long-lived race. They are nearly immune to sleep and charm spells, can see in the dark using infravision, and are adept at finding hidden objects. During combat, Elves receive bonuses when attacking with swords and bows. They can not be raised from the dead. Elves can be fighters, magic-users, thieves, fighter/magic-users, fighter/thieves, magic-user/thieves, and fighter/magic-user/thieves.

**Gnomes** are shorter and slimmer than their cousins the dwarves. They are especially resistant to magic and can see in the dark using infravision. During combat, Gnomes receive bonuses when attacking man-sized giant-class creatures and are adept at dodging the attacks of larger giant-class creatures. Gnomes can be fighters, thieves, and fighter/thieves.

Half-Elves are hybrids with many of the virtues of both humans and elves. They are resistant to sleep and charm spells, can see in the dark using infravision, and are adept at finding hidden objects. Half-elves can be fighters, magic-users, clerics, thieves, rangers, cleric/fighters, cleric/rangers, cleric/magic-users, fighter/magic-users, fighter/thieves, magic-user/thieves, cleric/fighter/magic-users, or fighter/magic-user/thieves.

**Halflings** are about half the size of a human, hence their name. They are especially resistant to magic and poison and can see in the dark using infravision. They can be fighters, thieves, and fighter/thieves.

**Humans** are the most common player-race in the Forgotten Realms. They can be fighters, magic-users, clerics, thieves, rangers, paladins, and dual-class characters.

#### ABILITY SCORES

Every character has six randomly generated ability scores. Ability scores range from 3 (low) to 18 (high). Each character class has a prime requisite ability score. A prime requisite of 15 or more increases the experience the character receives from adventures.

**Strength** (Str) is the measure of how much a character can carry. A character with a high strength does bonus damage in combat. Fighters, rangers, and paladins with an 18 strength also have a percent value from 1 to 100 (listed as 01-00), denoting exceptional strength.

**Intelligence** (Int) is the measure of how well a character can learn.

**Wisdom** (Wis) is the measure of a character's ability to understand the ways of the world and to interact with the world. A cleric with a high wisdom can memorize additional clerical spells.

**Dexterity** (Dex) is the measure of the manual dexterity and agility of the character. A character with high dexterity is harder to hit, receives a bonus attacking with missile weapons, and receives a bonus to his armor class. A thief with high dexterity receives bonuses with his thieving skills.

**Constitution** (Con) is the measure of the overall health of a character. A character with a high constitution receives additional hit points for every hit die (see next page).













The Great Walled City of Zhentil Keep

**Charisma** (Cha) is the measure of how well the character interacts with others. Charisma is sometimes a factor when the character has an encounter with NPCs.

Each character also has two other important values: Hit Points and Experience Points.

Hit Points (HP) represent the amount of damage a character can take before he begins bleeding to death. To calculate a character's maximum hit points, the computer rolls the character's hit dice and adds any bonuses for level or constitution. A character gains a HP bonus to each hit die if his constitution is over 14. When a character reaches 0 HP, he is Unconscious and may be Dying or Dead, depending on how much damage he has taken.

**Experience Points** (XP) are a measure of what the character has learned on his adventures. When the character has enough XP he can increase in level and become more proficient in his class. The computer keeps

track of XP. New characters begin with 25,000 XP and the corresponding level. Multi-class characters have their XP shared among their classes. See the Table of Experience Per Level for each class' XP requirements.

#### CHARACTER CLASSES

A character must belong to at least one character class. A human character can begin as one class and later change to another. Nonhuman characters can have one or more classes at the same time. A non-human character with multiple classes has more playing options, but he increases in level more slowly because his XP is divided among his classes.

Characters receive hit points, spells and abilities based on their class and level. Refer to the Table of Experience Per Level to find the number and size of hit dice a character receives and the number of spells the character can memorize.

**Clerics** have spells bestowed on them by their deity and can fight with armor and crushing weapons. The prime requisite for clerics is wisdom.



**Fighters** can fight with any armor or weapons, but they cannot cast magic spells. Fighters can have exceptional strength and gain additional HP bonuses if they have a Constitution of 17+. The prime requisite for fighters is strength.

Rangers can fight with any armor or weapons and can cast a few druid and magic-user spells at high levels. Rangers can have exceptional strength and gain additional HP bonuses if they have a Constitution of 17+. They do additional damage in combat when fighting giant-class creatures. No more than three Rangers can be in a party at one time. Rangers must be of good alignment and have ability scores of at least 13 in strength and intelligence and at least 14 in wisdom and constitution. The prime requisites for rangers are strength, intelligence, and wisdom.

Paladins can fight with any armor or weapons and can cast a few clerical spells at high levels. Paladins can have exceptional strength and gain additional HP bonuses if they have a Constitution of 17+. They are more resistant to spells and poison, can turn undead creatures as if they were a cleric two levels below their current level and are always surrounded by the equivalent of a protection from evil spell. A paladin may heal 2 HP of damage per level once a day. A paladin may cure disease once a week at 1st-5th level, twice a week at 6th-10th level. and three times a week at 11th level. A paladin will not adventure with any evil characters. Paladins must be of lawful good alignment and have ability scores of at least 9 in intelligence and wisdom, at least 12 in strength, at least 13 in wisdom, and at least 17 in charisma. The prime requisites for paladins are strength and wisdom.

**Magic-Users** have powerful spells, but can use no armor and few weapons. They can

only memorize those spells available in their magic books. The prime requisite for magicusers is intelligence.

**Thieves** can fight with one-handed swords and slings and wear leather armor. In combat they do additional damage 'back stabbing' human-sized opponents. Thieves also have special skills for picking pockets, opening locks, removing traps, moving silently, hiding in shadows, and climbing walls. At 10th level, thieves have a chance to cast magic-user spells off of scrolls. The prime requisite for thieves is dexterity.

Multi-class status constitutes non-human characters who belong to two or more classes at the same time. The character's experience points are divided among the classes involved, even after the character can no longer advance in one or more of those classes. The character's hit points per level are averaged among the classes involved. The multi-class character gains all the benefits of all classes with regard to weapons and equipment.

**Dual-class status** constitutes a human character who had one class for the first part of his life, and then changed into a new class for the remainder of his life. Once a character changes classes, he cannot advance in his old class. While the character's level in his new class is less than or equal to his level in his old class, the character does not gain hit points and cannot use the abilities of the old class. Once the character's level in his new class is greater than his level in his old class, he gains hit points according to his new class and may use abilities from both classes. Human dual-class magic-users may not cast magic-user spells while they have readied armor.







Alignment is the philosophy a character lives by. A character's alignment can affect how NPCs and some magic items in the game react to the character.

**Lawful good characters** believe in the rule of law for the good of all.

**Lawful neutral characters** believe the rule of law is more important than any objective good or evil outcome.

**Lawful evil characters** believe in the rule of law as a tool to achieve evil ends.

**Neutral good characters** believe that the triumph of good is more important than the rule of either law or chaos.

**True neutral characters** believe that there must be a balance between good and evil, and law and chaos.

**Neutral evil characters** believe that evil ends are more important than the methods used to achieve those ends.

**Chaotic good characters** believe in creating good outcomes unfettered by the rules of law.

**Chaotic neutral characters** believe that the freedom to act is more important than any objective good or evil outcome.

**Chaotic evil characters** believe that chaos is the best environment for creating evil acts.

#### CREATING A PARTY OF CHARACTERS

A party is a group of characters composed of up to 6 player characters (called PCs) and 2 non-player characters (called NPCs.) The Party Creation Menu shows the characters currently in your party and lists the commands for creating and modifying the party.

#### PARTY CREATION MENU

Create New Character
Drop Character
Modify Character
Train Character
View Character
Add Character To Party
Remove Character From Party
Load Saved Game
Save Current Game
Human Change Class
Begin Adventuring
Exit to DOS

**Create new character** is used to build a character. This command displays the following menus to define the character.

- Pick race lists the choice of the six races a player-character can be in the FORGOTTEN REALMS.
- Pick gender lists the gender the character can be. Gender affects the character's maximum strength.

The computer randomly generates the character's ability scores. Choose roll again to generate a new set of scores. Accept the rolls to take the character as generated. Use the modify character command on the Party Creation Menu to change the character's ability scores and hit points after the character has been generated.

- Pick character class lists the class or classes the character is qualified for based on his race and ability scores.
- Pick alignment lists all the possible alignments for the character based on character class.
- Name character provides a 15 character space to type in the character's name.

The computer displays the complete character screen. Choose the weapon, head and colors for the character's combat icon (the figure that represents the character in combat.) Save the character to disk so that it can be added to the party later. Refer to











the Camp section for details on how to select and alter combat icons.

• Exit, from any of these menus, displays the party creation menu.

**Drop character** eliminates a character from the party and erases him from the saved game disk. A dropped character may not be recovered.

Modify character can change the character's ability scores and hit points. Use modify character to change a character generated in Curse of the Azure Bonds to match a favorite AD&D character. Characters who have been adventuring may not be modified.

Train character increases a character's level when he has gained enough experience points. Training costs 1000 gold pieces (GP) per level. Choose the character to train. If the character has sufficient experience points and money the character advances a level. This takes no game time. See the Maximum Level Limits by Race, Class, and Prime Requisite chart for level limits.

**View character** displays a character as described under that heading below.

Add character to party transfers characters from the saved game disk into the party. Select the last game the character adventured in from the From Where Menu.

### From Where Menu:

FROM WHERE: CURSE POOL HILLSFAR EXIT

- Curse adds a character whose last adventure was in Curse of the Azure Bonds.
- Pool adds a character whose last adventure was in Pool of RADIANCE.
- HILLSFAR adds a character whose last adventure was in HILLSFAR. If the character was originally generated in Pool of RADIANCE or Curse of the Azure Bonds then both the original and HILLSFAR saved game files are required. Refer to the quick start card for additional information.

**Remove character from party** transfers a character from the party to the saved game disk.

**Load saved game** reads a previous adventuring party from the save game disk.

**Save current game** writes the current game to the save game disk.

**Human change class** allows a human character with appropriate attributes to become a dual-class character.

Begin adventuring restarts the game.

Exit to DOS ends the game.

#### NON-PLAYER CHARACTERS (NPCS)

During the game the party will encounter NPCs. They may talk to the party, attack the party, and even offer to join the party. There are two kinds of NPCs: those who volunteer to join the party and those who will only give information or fight the party.

NPCs that join the party are treated like player characters, with a few differences. The computer commands NPCs in battle. They have morale. If things are going badly for the party, they may run. Items can be traded to NPCs, but they cannot be traded from conscious NPCs to other characters. If an NPC dies, however, you can use the trade command on the Item Menu to take his items.

#### VIEWING THE CHARACTER SCREEN

The view command displays the character screen. This screen displays the character's name, sex, race, and age. It also displays his alignment, character class or classes, ability scores and current wealth.

Each character begins the game with 300 platinum pieces, which he can use to buy equipment. Later, as the character





accumulates wealth, the character screen shows how many copper pieces (cp), silver pieces (sp), electrum pieces (ep), gold pieces (gp), platinum pieces (pp), gems, and jewelry the character is carrying. The value of each gem or piece of jewelry varies and is found when the item is appraised. The relative value of each kind of coin is:

1 pp = 5 gp = 10 ep = 100 sp = 1000 cp.

The character screen shows the character's current level or levels and his earned XP. A character with more than one class has his levels listed in the same order as his classes. For example, if a character is a Fighter/Thief with 25,000 XP, his levels are listed as 5/6. A dual-class human character only displays his experience points in his current class.

The bottom of the character display lists combat information. The character's Armor Class is shown as AC; the lower the AC number, the harder it is for opponents to hit the character. The character's To Hit AC 0 (or THAC0) is also listed; the lower the THAC0 number, the better the character's chance to hit opponents.

The character's current HP and damage are listed. If the HP is highlighted, the character is wounded and the HP is less than its maximum value. Damage is how many dice of HP the character inflicts when he hits an opponent in combat. Damage depends on the character's strength and readied weapon.

The encumbrance, or total weight the character is carrying, is listed along with the character's combat move. The character's combat move is based on his readied armor, strength, and total encumbrance.

The screen then lists the character's readied weapon and armor. Finally, the screen lists the character's status, an indication of the

current health of the character. The character status can be:

**Okay** status means that the character has positive HP and can move and fight normally.

**Unconscious** status means that the character has exactly 0 HP. He cannot move or fight, but is in no danger of dying.

**Dead** status means that the character has died. Non-elf characters have a chance of being resurrected with a raise dead spell. The character's chance of being resurrected depends on his constitution.

**Fled** status means that the character fled from the previous battle. After the battle he will rejoin the party and regain his previous status.

**Stone** status means that the character has been turned to stone by a monster or a spell.

**Gone** status means that the character has been totally destroyed. Nothing can bring the character back to life.

Choose the view command to display the View Menu and to inspect the active character choose the view command. Not all view commands are available at all times.

#### View Menu:

ITEMS SPELLS TRADE DROP HEAL CURE EXIT

**Items** shows all the equipment the character is carrying. Items preceded by a YES are ready for combat. Not all commands in the Item Menu are always available.

#### Item Menu:

READY USE TRADE DROP HALVE JOIN SELL ID EXIT

 Ready is used to change the status of a weapon, armor, or other item. Only readied weapons can be used in combat. A character cannot ready more than two hand-held items at once. Arrows and crossbow quar-











rels are assumed to be in a quiver and can be readied at all times.

- Use activates an item. Choose the item and then indicate a target.
- Trade is used to transfer an item from one character to another. Choose the character to trade to and then choose the item or items to trade. Remember that a conscious NPC will not give up an item once he has it.
- Drop permanently removes items from a character. Dropped items may not be recovered.
- Halve turns many items combined on the same line into two lines each with half as many items. Halve would turn one line of 42 Arrows into two lines each with 21 Arrows.
- Join combines all similar items into one line. No more than 250 similar items can be joined on one line. Some items cannot be joined.
- Sell is available under the Shop Menu and is described there.
- ID is available under the Shop Menu and is described there.

**Spells** is a listing of the spells a character has memorized and can cast (see Magic Menu).

**Trade** is used to transfer money from one character to another. Indicate which character to trade with, and then indicate which coins and how much are traded to the other character.

**Drop** permanently removes money from a character. Dropped money may not be recovered.

**Heal** is displayed only when viewing a paladin. A paladin may heal 2 HP of damage per level once a day. Select the heal command and then choose the character to be healed. The heal command will not be displayed until the paladin can heal again.

**Cure** is displayed only when viewing a paladin. A paladin may cure disease once a week at 1st—5th level, twice a week at 6th—10th level, and three times a week at 11th level. Select the cure command and then choose the character to be cured. The cure command will not be displayed until the paladin can cure again.

The newly created party appears in an Inn on a side street in Tilverton. The party is ready to begin adventuring.

### **ADVENTURE MENU**

The Adventure Menu allows access to all of the main functions in Curse of the Azure Bonds. When this menu is displayed the screen shows the 3-D view in front of the party and the party's status. If any party members are injured, their hit points are highlighted for easy recognition.

#### **Adventure Menu:**

MOVE VIEW CAST AREA ENCAMP SEARCH LOOK

Move is used in the 3-D view to change the party's facing or to move forward. In 3-D the party can turn right, turn left, turn around, or move forward. Normally, each move forward takes 1 minute. If the party has search on, each move forward takes 10 minutes. Refer to the quick start card for computer-specific details on how to move without choosing this command.

**View** displays the character screen and the View Menu.

**Cast** displays the Cast Menu so the active character can throw a magic spell. See the section on Magic for a description of how to cast spells and their effect.



**Area** shows an overhead view of the area around the party. If the party is lost or in unfamiliar territory this command may not be available.

**Encamp** displays the Camp Menu. See the Camp section for a description of the commands available from the Camp Menu.

Search turns searching on and off. A party moving with search off takes 1 minute per move forward, has a normal chance of meeting random encounters and finding secret doors, and is taking normal precautions against traps and surprise. A party moving with search on takes 10 minutes per move forward, has an increased chance of meeting random encounters and finding secret doors, and is taking special precautions against traps and surprise. With search on, the party is checking for secret doors, mapping, moving as silently as possible, hiding in any available shadows, and generally being as careful as possible.

**Look** is used to search an individual square. Executing a look command acts as if the party moved into the current square with search on.

### CAMP

The commands on the Camp Menu include day-to-day functions such as saving the game, resting to heal, memorizing spells, and changing game items such as game speed or party order.

#### Camp Menu:

CAMP: SAVE VIEW MAGIC REST ALTER FIX EXIT

**Save** writes the state of the characters and the game to the save game disk. Prepare a save game disk according to the instructions on the quick start card.

**View** displays the View Menu and the character screen of the active character.

Magic is a very important part of CURSE OF THE AZURE BONDS and is described under its own heading. Magical Spells can only be memorized while the party is camped.

Rest allows characters to memorize spells and to heal naturally. Characters catch their normal sleep without having to camp. The initial rest time is established by the time necessary to memorize any spells selected from the memorize command in the Magic Menu. For every 24 uninterrupted hours of rest in camp, each wounded character regains one hit point. Rest can be interrupted by any random encounter. Only take long rests in safe places, such as inns or cleared locations.

#### **Rest Menu:**

**REST ADD SUBTRACT EXIT** 

- Rest starts the clock running after all the memorized spells have been chosen.
- Add increases the time that the party will attempt to rest.
- Subtract decreases the time the party will attempt to rest. This may keep characters from memorizing all of their chosen spells.

**Alter** is used to change the characters in the party and the parameters of the game. The Alter Menu includes:

#### Alter Menu:

ALTER: ORDER DROP SPEED ICON PICS EXIT

- Order changes how the characters are listed on the screen and how they are deployed in combat. Characters at the top of the list tend to be in the front line in combat.
- Drop eliminates a character from the party and erases him from the saved game disk.
   A dropped character is gone forever and may not be recovered.



The Myth Drannor Burial Glen

 Speed controls the rate messages are printed on screen. If the game is running too slowly, use the faster command to speed up the displays.

### Speed Menu:

SPEED: SLOWER FASTER EXIT

- Icon is used to change a character's combat icon. Customize this icon to represent the character's favorite weapons, armor, and colors. Different computers and graphic adapters have different capabilities; experiment to create the best icon for each character.
- Pics governs when encounter pictures will be displayed.

#### Pics Menu:

PICS: MONSTERS ON/OFF ANIMATIONS ON/OFF EXIT

Monsters On/Off toggles the close-up pictures of encounters on and off. Turning the pictures off speeds up the game.

Animations On/Off toggles the animation of the close-up pictures on and off.

Turning the animation off speeds up the game. This command is not available on some computer versions.

**Fix** is used to cast a large number of cure light wounds spells with a single command. All characters with first level clerical spells will memorize as many cure light wounds as they can, cast them on the party, and then rememorize their previously memorized spells. Fix takes game time and may be interrupted by an encounter.

### CIVILIZATION

Civilization provides many features for the adventurer. Many towns and cities contain Inns, Shops, Halls, Temples, and Bars.

**Inns** provide a safe place to rest using the Camp Menu. While the characters rest they can memorize spells and regain hit points.

**Shops** provide a place to buy and sell equipment using the Shop Menu.







BUY VIEW TAKE POOL SHARE APPRAISE EXIT

- Buy displays the items available in the shop. Select the items that the active character will buy.
- View displays the character screen with the addition of the appraise command in the View Menu, and the sell and ID commands in the Items Menu.
  - *Sell* causes the shopkeeper to make an offer on the highlighted item. Sold items may not be recovered.
  - *ID* is used to identify an item. The shop charges 200 gp for the service.
- Take is used to pick up coins from the party's money pool. Indicate the type and amount of coins to take.
- •Pool places all of the party members' coins into a money pool. All purchases at the shop come out of the money pool. Use the take or share commands to pick up coins from the money pool.
- Share picks up the coins in the money pool, divides the coins into shares, and distributes the shares among the party.
- Appraise is used in shops to receive an appraisal of any gems and jewelry the character has. Choose gems or jewelry to be appraised. The shopkeeper makes an offer for the item. Accept the offer and the item is sold. Reject the offer and the gem or piece of jewelry becomes an item on the character's item list.

Halls are where the characters can advance levels and change classes using the Party Creation Menu.

**Temples** cast healing spells using the Temple Menu. The commands on the Temple Menu are the same as those on the Shop Menu with the addition of the heal command.

#### **Temple Menu:**

HEAL VIEW TAKE POOL SHARE APPRAISE EXIT

 Heal displays a list of the temple's healing spells. Indicate the spell to cast and confirm that the character is willing to pay the cost. The cost may vary depending on the recipient and circumstances.

**Bars** are rowdy places full of gossip, stories, and information. Buy a round of drinks and listen to the stories.

### **ENCOUNTERS**

When a party comes across monsters or NPCs an encounter occurs. If the party surprises the monsters the party can attack by choosing Combat from the Encounter Menu. If the party attacks immediately they receive a bonus to their initiative in combat. If the monsters surprise the party, the monsters can attack immediately and get a bonus to their initiative in combat. If the party or the monsters do not attack immediately, surprise is lost. If the monsters do not attack immediately in an encounter the party can react by choosing from the Encounter Menu.

#### **Encounter Menu:**

ENCOUNTER: COMBAT WAIT FLEE ADVANCE/PARLAY

**Combat** causes the party to attack the monsters. Fighting is explained in the Combat section.

**Wait** allows the monsters to decide what to do. They may combat, wait, flee, advance (if they are far away) or parlay (if they are adjacent.)

**Flee** causes the party to run away. If the monsters try to attack, and are faster than the party, combat will occur. If the party flees successfully, it may be retreated a square.

**Advance** reduces the range to the monsters. When the monsters are adjacent to the party the advance command is replaced by the parlay command.











**Parlay** allows the party to speak with willing monsters. Choose a speaker (or make the speaker the active character) and then choose a conversation tactic from the Parlay Menu.

#### Parlay Menu:

PARLAY: HAUGHTY SLY MEEK NICE ABUSIVE

- Haughty means that the speaker is trying to demonstrate his superiority over the monsters.
- Sly means that the speaker is trying to get information out of the monsters without their realizing.
- Meek means that the speaker is trying to convince the monsters that the party is not worth attacking.
- Nice means that the speaker is trying to be nice to the monsters.
- Abusive means that the speaker is trying to browbeat information out of the monsters.

### COMBAT

In combat, the computer determines the order in which each character and monster becomes active. The player controls the actions of PCs. The computer controls the actions of monsters, NPCs, and PCs set to quick combat.

Each character's ability in combat is defined by his THACO and AC. The attacker's THACO represents his ability to hit in melee or with missile fire. The lower the THACO the better the chance to hit the target. A target's defenses are represented by his AC. The lower the AC the harder it is to hit the target. An attack is successful if a random number from 1—20 is greater than or equal to the attacker's THACO minus the target's AC. Range, attacks from the rear, magic weapons, magic spells, and other circumstances may affect this chance.

In combat, the first and second attackers strike at the front of a target. The third

attacker strikes at the target's rear, unless all the attackers are adjacent. The fourth and any additional attackers strike at the target's rear. The target's AC is substantially reduced against rear attacks.

A thief's back stab is an exception to the facing rules. A thief back stabs if he attacks a target from exactly opposite the first character to attack the target. The thief may not back stab if he has readied armor heavier than leather or if the target is larger than man sized. A back stab has a better chance of hitting the defender, and does additional damage.

A character may not attack an adjacent target with a missile weapon. A character may attack an adjacent target with a thrown weapon.

#### **FIGHTING**

In combat the computer chooses the active character. Characters with higher dexterity will tend to go before characters with lower dexterity. A character may hold his action until later with the delay command.

The screen begins centered on the active character. The character's name, HP, AC, and current weapon are displayed. The Combat Menu lists the character's options.

#### Combat Menu:

MOVE VIEW AIM USE CAST TURN QUICK DONE

**Move** is used to move a character and to attack. Attack by moving the character into an enemy's square. If the character moves away from an enemy, the enemy gets a free attack at the character's back.

Bows can attack twice per turn. Thrown darts can attack three times per turn. Fighters and paladins of 7th level or greater can attack twice every other turn. Rangers of 8th level or greater can attack twice every other turn. All of a character's attacks are taken against his first target. If the first target



goes down with the first attack, aim the remaining attack at another target. Fighters, paladins, and rangers may sweep several weak targets with one mighty blow.

Refer to the quick start card to find out how to move the character with the computer. The number of spaces a character can move is reduced by the weight he's carrying and the kind of armor he has readied.

A character may flee from combat by moving off the battlefield. A character may move off the battlefield if he can move faster than all enemy monsters. A character may not move off the battlefield if he moves slower than any enemy monsters. A character has a 50% chance to move off the battlefield if he can move as fast as the fastest enemy monster. A character that moves off the battlefield returns to the party after the fight is over. If all active characters flee combat then any dead characters are lost.

**View** displays the character screen and View Menu. Some options, such as trade, are not available in the middle of combat. The use command appears on the Item Menu and permits the use of an item, such as a wand, in combat.

**Aim** is used to aim an attack using the following options.

#### Aim Menu:

AIM: NEXT PREV MANUAL TARGET EXIT

- Next is used to look at all possible targets, starting with the closest target and then going to the next closest. Next and Prev only indicate targets in the character's line of sight.
- Prev (Previous) is the opposite of the next command. Use this command to look at the possible targets starting with the farthest target and working back toward the character.
- Manual permits the player to aim anywhere on the map.

• Target is used to fire where the cursor is located.

**Use** allows a character to activate an item. Indicate the target with the Aim Menu and choose target to use it.

**Cast** is only available to spell-casters when they have spells available. This command displays the cast options of the Magic Menu (see the description in the Magic Rules). If the character has been hit recently his concentration may be broken and the cast option will not appear.

**Turn** allows clerics and paladins to destroy undead monsters or turn them away from the party. This has no effect on any other form of monster.

**Quick** turns control of the character over to the computer. See the quick start card for instructions on how to gain manual control of a character. Under computer control, a fighting character with readied arrows will tend to hang back and fire arrows. If the character has no readied arrows, he will ready a melee weapon and charge.

**Done** is used when a character has finished his turn.

#### Done Menu:

GUARD DELAY QUIT BANDAGE SPEED EXIT

- Guard sets a character to attack the first enemy that moves adjacent.
- Delay causes the character to hold his turn until after the other characters and monsters have acted.
- · Quit ends a character's turn.
- Bandage only appears if a party member is bleeding to death. The bandage command will stop the bleeding and keep the character from dying.
- Speed changes the game speed and is described under the alter command in the Camp Menu.



The Village of Hap

### AFTER COMBAT

If one or more characters survive on the battlefield at the end of combat, the bodies of unconscious or dead party members stay with the party. If the party flees from combat, all unconscious and dead party members are permanently lost. If ALL the party members are slain go back to your last Saved Game and try again from that point.

When combat is over the Treasure Menu is displayed. Most of the Treasure Menu commands work like the commands in the Temple and Shop Menus.

### **Treasure Menu:**

VIEW TAKE POOL SHARE DETECT EXIT

**View** displays the character screen and View Menu.

**Take** is used to pick up treasure. A character carrying a large number of coins and heavy equipment can be slowed in combat.

#### Take Menu:

TAKE: ITEMS MONEY EXIT

- Items lists the equipment in the treasure. Frequently, the weapons and armor used by monsters are not listed because they are substandard and not worth taking.
- Money displays the number and type of coins in the treasure. Indicate the type and number of coins the active character takes.

**Pool** drops all of the party members' coins into the treasure. Use the take or share command to pick up coins from the treasure.

**Share** picks up the coins in the treasure, divides the coins into shares, and distributes the coins among the party.

**Detect** casts a Detect Magic spell from the currently active character.

**Exit** leaves the scene of the battle. If treasure remains, then the option to return to the Treasure Menu is displayed.





### MAGIC

Magic is integral to Curse of the Azure Bonds. Magic-users, clerics, high-level paladins, and high-level rangers can use magical spells.

A spell can exist in one of three forms: in a character's memory, in a character's spell book, and on a scroll.

A spell-caster with a spell in memory has memorized the spell and can cast the spell using the cast command.

Magic-users and high-level rangers write magic-user spells in a spell book. They may only memorize spells that are in their spell book.

Each time a magic-user or high-level ranger increases a level, they can add one new spell to their spell book. They can also scribe a spell from an identified scroll into their spell book. Clerical spells are all available at the appropriate level and are not listed in spell books.

A clerical scroll can be used immediately by a cleric. A magic- user or ranger must cast the read magic spell and ready the magic-user scroll in order to identify the spells on the scroll. Any identified magic-user spell that a character can cast can be scribed from the scroll into his spell book. Only magic-users can cast identified magic-user spells off scrolls. A 10th level or greater thief has a 75% chance to cast a spell from any magic-user scroll. A spell disappears after it has been scribed or cast.

A beginning 1st-level magic-user's spell book contains four 1st-level spells. A beginning 5th-level magic-user's spell book contains six Ist-level spells, two 2nd-level spells, and one 3rd-level spell. Each time a magic-user or high level ranger gains a level of experience, he gains a new spell in his spell book, even though the rise in level may give him the ability to memorize more than one new spell at a time. To gain additional spells, the magic-user or high-level ranger must find scrolls in treasures and copy spells he is capable of casting into his spell book, using the scribe command in the Magic Menu.

Clerical and druidic magic requires no spell books. All clerical and druidic spells of the appropriate level are always available to a cleric, paladin, or ranger. The character need only memorize them. When a cleric finds a clerical scroll, he can use the spells directly from the scroll; he does not need to scribe the spells into a spell book.

Spells do not automatically have their full effect on their target. Each target of a spell gets a saving throw to avoid some or all of the effect of the spell. As a character gains levels, his saving throws improve.

The spell caster is the current character. Spell casters can get a list of their memorized spells from the cast option of the Magic Menu or from the spells option of the View Menu. They can get a list of their spells on scrolls from the scribe option of the Magic Menu.

#### Magic Menu:

CAST MEMORIZE SCRIBE DISPLAY REST EXIT

**Cast** displays the Cast Menu and the character's list of memorized spells. Indicate the spell to cast and then indicate the target of the spell. Once a spell is cast it is gone from memory until it is memorized again.

#### Cast Menu:

CAST NEXT PREV EXIT

**Memorize** displays the Memorize Menu and the character's spell book or clerical spell list. Indicate the spells to memorize. Once all characters have indicated the spells they want to memorize, choose the rest command to take the time to actually memorize the spells. Memorizing any spell takes a minimum of four hours. Third and fourth level spells take a minimum of six hours; fifth level spells take a minimum of eight hours to memorize. Remember that a spell-caster can have the same spell memorized multiple times.

#### Memorize Menu:

MEMORIZE NEXT PREV EXIT

A spell is not actually memorized until it has been chosen from the Memorize Menu and the character has rested long enough to imprint the spell on his mind. Memorizing a spell takes 15 minutes of game time per spell level, plus a minimum period of preparation. 1st and 2nd level spells take a minimum preparation of 4 hours. 3rd and 4th level spells take a minimum preparation of 6 hours. 5th level spells take a minimum preparation of 8 hours. If the preparation or learning time is interrupted, some or none of the spells may be memorized.

**Scribe** displays the Scribe Menu and a list of all of the spells on identified magic-user scrolls. Indicate the spells to be scribed into the character's spell book. Once all characters have indicated the spells they want to scribe, choose the rest command to take the time to actually scribe the spells. Scribing a spell takes the same amount of time as memorizing the spell.

#### Scribe Menu:

SCRIBE NEXT PREV EXIT

**Display** lists the magic that currently affect the party. These include spells like bless or invisibility and effects like disease.

**Rest** displays the Rest Menu referred to in the Camp section. A character's spells are not memorized until he has rested the necessary time.

### THE SPELLS

Spells are defined by when they can be thrown, their range, their area, their duration, and their effect. The Spell Parameters List summarizes where each spell can be thrown, its range, area, and duration. When using spells from the Camp Menu or the Adventure Menu (such as a find traps), remember that one round equals one minute of game time and one turn equals 10 minutes of game time.

#### FIRST LEVEL CLERICAL SPELLS

*Bless* improves the THACO of friendly characters by 1. The bless spell does not affect characters who are adjacent to monsters when the spell is cast.

Curse reduces the THACO of monsters by 1. The curse spell does not affect monsters who are adjacent to friendly characters when the spell is cast. The target gets no saving throw.

Cure light wounds heals 1-8 HP.

Cause light wounds causes 1—8 HP. The target gets no saving throw.

Detect magic indicates which equipment or treasure is magical. View a character's items or Take treasure items. Equipment or treasure preceded by an asterisk (\*) is magical.

Protection from evil improves the AC and saving throws of the target by 2 against evil attackers.

Protection from good improves the AC and saving throws of the target by 2 against good attackers,

Resist cold halves the damage and improves saving throws versus cold attacks by 3.

#### SECOND LEVEL CLERICAL SPELLS

*Find traps* indicates the presence of traps in the character's path.

Hold person paralyzes targets of roughly human size and shape. You may aim a hold person spell at up to 3 targets.

Resist fire halves the damage and improves saving throws versus fire attacks by 3.

Silence 15' radius must be cast on a character or a monster. That character or monster, and all adjacent to him, cannot cast spells for the duration of the spell.

*Slow poison* revives a poisoned person for the duration of the spell. The character dies when the spell wears off.

Snake charm paralyzes as many HP of snakes as the cleric has HP.

Spiritual hammer creates a temporary magic hammer that is automatically Readied. It can strike at range and does normal hammer damage.

#### THIRD LEVEL CLERICAL SPELLS

Cure blindness removes the effect of the cause blindness spell.

Cause blindness reduces the target's THACO, Armor Class and Saving Throws by 4.

Cure disease removes the effects of disease caused by some monsters or caused by a cause disease spell.

Cause disease gives the target a disease that saps his Strength and HP.

Dispel magic removes the effects of spells that do not have specific counter spells.

Prayer improves the THACO and saving throws of friendly characters by 1 and reduces the THACO and saving throw of monsters by 1.

Remove curse removes the effects of a bestow curse spell and allows the target to unready cursed magic items.

Bestow curse reduces the target's THACO and saving throw by 4.

#### FOURTH LEVEL CLERICAL SPELLS

Cure serious wounds heals 3-17 HP.

Cause serious wounds causes 3—17 HP. The target gets no saving throw.

Neutralize poison revives a poisoned person.

*Poison* forces the target to make a saving throw versus poison or die.

Protection from evil 10' radius must be cast on a character or a monster. It improves the AC and saving throws of the target and all adjacent friendly characters by 2 against evil attackers.

Sticks to snakes causes snakes to harass the target. The target is unable to attack, move or cast spells for the duration of the spell.

#### FIFTH LEVEL CLERICAL SPELLS.

Cure critical wounds heals 6-27 HP.

Cause critical wounds causes 6—27 HP. The target gets no saving throw.

Dispel evil improves the target's AC by 7 versus summoned evil creatures for the duration of the spell or until the target successfully hits a summoned evil creature. When the creature is hit, it must save versus spells or be dispelled.

Flame strike does 6—48 HP to the target. If the target makes its save versus magic, it takes half damage.

Raise dead allows the cleric to return any non-elf player character to life.

Slay living causes the target to save versus death or die. If the target makes the saving throw he still takes 3—17 HP.





#### FIRST LEVEL DRUID SPELLS

Detect magic indicates which equipment or treasure is magical. View a character's items or Take treasure items. Equipment or treasure preceded by an asterisk (\*) is magical.

Entangle reduces the target's movement to 0. Entangle can only be cast outdoors.

Faerie fire illuminates the enemy and reduces their AC by 2.

*Invisibility to animals* reduces all attacking animal's THAC0s by 4. It does not affect intelligent targets or enchanted beasts.

#### FIRST LEVEL MAGIC-USER SPELLS

*Burning hands* causes 1 HP of fire damage per level of the caster. There is no saving throw.

*Charm person* changes the target's allegiance in a combat. It only affects targets of roughly human size and shape.

Detect magic indicates which equipment or treasure is magical. View a character's items or Take treasure items. Equipment or treasure preceded marked by an asterisk (\*) is magical.

Enlarge makes the target larger and stronger. The higher the caster's level, the larger and stronger the target gets. If the caster is 6th level the target becomes as strong as an Ogre. If the caster is 10th level the target becomes as strong as a Fire Giant. A target can only be under the effect of 1 enlarge spell at a time. Unwilling targets get a saving throw against this effect.

Reduce negates the effect of an enlarge spell.

Friends raises the caster's charisma 2—8 points. It is often cast just before an encounter.

Magic missile does 2-5 HP per missile with no saving throw. A magic-user throws 1 missile at 1st-2nd level, 2 missiles at 3rd—4th level, 3 missiles at 5th—6th level, 4 missiles at 7th—8th level, 5 missiles at 9th—10th level, and 6 missiles at 11th level.

Protection from evil improves the AC and saving throws of the target by 2 against evil attackers.

Protection from good improves the AC and saving throws of the target by 2 against good attackers.

Read magic allows a magic-user to ready a scroll and identify it. A magic-user may use the spells on a scroll after it has been identified.

Shield negates the magic missile spell, improves the magic-user's saving throw, and increases his AC.

Shocking grasp does electrical damage of 1—8 HP, +1 HP per level of caster.

Sleep puts 1—16 targets to sleep with no saving throw. Up to sixteen 1 hit-die targets are affected. One 4 hit-die target is affected. Targets of 5 or more hit-dice are unaffected.

#### SECOND LEVEL MAGIC-USER SPELLS

Detect invisibility allows the target to spot invisible targets.

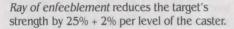
Invisibility makes the target invisible. The THACO of melee attacks against invisible targets is reduced by 4. It is impossible to target ranged attacks against invisible targets. Invisibility is dispelled when the target attacks.

*Knock* is used to open locks. It can be cast from the door-opening menu if the active character has a memorized knock spell.

Mirror Image creates 1—4 illusionary duplicates of the magic-user. A duplicate disappears when it is attacked.







Stinking cloud paralyzes those in its area for 2—5 rounds. If the target saves, it is not paralyzed, but is nauseous and has its AC reduced for 2 rounds.

Strength raises the target's strength by 1—8 points, depending on the class of the target.

#### THIRD LEVEL MAGIC-USER SPELLS

Blink protects the magic-user. The magic-user 'blinks out' after he acts each round. The magic-user may be physically attacked before he acts each round, but he may not be physically attacked after he acts.

Dispel magic removes the effects of spells that do not have specific counter spells.

Fireball does 1d6 HP per level of the caster to all targets within its area. If the target makes its saving throw, the damage is halved. A fireball has a 2\* radius outdoors and a 3\* radius indoors.

*Haste* doubles the target's movement and number of melee attacks per round.

*Hold person* paralyzes targets of roughly human size and shape. You may aim a hold person spell at up to 4 targets.

Invisibility, 10' radius makes all targets adjacent to the caster invisible. The THACO of melee attacks against invisible targets is reduced by 4. It is impossible to target ranged attacks against invisible targets. Invisibility is dispelled when a target attacks.

Lightning bolt does 1d6 HP per level of the caster to all targets within its area. If the target makes its saving throw, the damage is halved. A lightning bolt is 4 or 8 squares long in a line away from the caster. The bolt will rebound off walls to reach its full length.

Protection from evil, 10' radius protects the target and all characters adjacent to the target. The spell improves the AC and saving throws of those it protects by 2 against evil attackers.

Protection from good, 10' radius protects the target and all characters adjacent to the target. The spell improves the AC and saving throws of those it protects by 2 against good attackers.

Protection from normal missiles makes the target immune to non-magical missiles.

Slow affects 1 target per level of caster. The spell halves the target's movement and number of melee attacks per round. Slow can be used to negate a haste spell.

#### FOURTH LEVEL MAGIC-USER SPELLS

Chann monster changes the target's allegiance in combat. It will work on any living creature. The spell affects 2—8 1st-level targets, 1—4 2nd-level targets, 1—2 3rd-level targets, or 1 target of 4th-level or above.

Confusion affects 2-16 targets. Each target must make a saving throw each round or stand confused, become enraged, flee in terror or go berserk.

Dimension door allows the magic-user to teleport himself to another point on the battlefield.

Fear causes all within its area to flee.

Fire shield protects the magic-user so that any creature who hits the magic-user in melee does normal damage, but takes twice that damage in return. The shield may be attuned to heat attacks or cold attacks. The magic-user takes half damage (no damage if he makes his saving throw) and has his saving throw against the opposite form of attack improved by 2. He takes double damage from the form of attack the shield is attuned to.



Fumble causes the target to be unable to move or attack. If the target makes his saving throw, he is affected by a slow spell.

*Ice Storm* does 3-30 HP to all targets within its area. There is no saving throw.

Minor globe of invulnerability protects the caster from incoming first, second, or third-level spells.

Remove curse removes the effects of a bestow curse spell and allows the target to unready cursed magic items.

Bestow curse reduces the targets THACO and saving throw by 4.

#### FIFTH LEVEL MAGIC-USER SPELLS

Cloudkill creates a cloud of vapor which instantly kills creatures with 4 or fewer hit dice. Creatures with 4+1 to 5+1 hit dice must save versus poison at -4 or die. Creatures with up to 6 hit dice must save versus poison or die.

Cone of cold does 1d4+1 HP per level of the caster to all targets in a cone shaped area. If the target makes its saving throw the damage is halved.

Feeblemind reduces the target's intelligence and wisdom to 3 so that the target cannot cast spells. The saving throw of a human magic-user is reduced by 4, the saving throw of a human cleric is improved by 1, and the saving throw of non-human characters is reduced by 2. A feeblemind may only be removed by a heal spell from a temple.

*Hold monster* paralyzes up to 4 targets. It will work on any living creature.

# **APPENDICES**

#### RANGE OF ABILITY SCORES BY RACE

ABILITY SCORE	DWARF	ELF	GNOME	HALF-ELF	HALFLING	HUMAN
Strength (Male)	8-18(99)	3-18(75)	6-18(50)	3-18(90)	6-17	3-18(00)
Strength (Female)	8-17	3-16	6-15	3-17	6-14	3-18(50)
Intelligence	3-18	8-18	7-18	4-18	6-18	3-18
Wisdom	3-18	3-18	3-18	3-18	3-17	3-18
Dexterity	3-17	7-19	3-18	6-18	8-18	3-18
Constitution	12-19	6-18	8-18	6-18	10-19	3-18
Charisma	3-16	8-18	3-18	3-18	3-18	3-18
Minimum Ability Score - N	Maximum Ability Scor	e				

### MAXIMUM LEVEL LIMITS BY RACE, CLASS, AND PRIME REQUISITE

CLASS	ABILITY	DWARF	ELF	GNOME	HALF-ELF	HALFLING	HUMAN
Cleric	Any	no	no	no	5	no	10*
Fighter	STR 16-	7	5	5	6	4	12*
	STR 17	8	6	5	7	5	12*
	STR 18+	9	7	6	8	no	12*
Paladin	Any	no	no	no	no	no	11*
Ranger	STR 16-	no	no	no	6	no	11*
	STR 17	no	no	no	7	no	11*
	STR 18+	no	no	no	8	no	11*
Magic-User	INT 16-	no	9	no	6	no	11*
	INT 17	no	10	no	7	no	11*
	INT 18	no	11	no	8	no	11*
Thief	Any	12*	12*	12*	12*	12*	12*

no: Characters of this race cannot be of this class.

(xx) = maximum percentage for an 18 strength

### ARMOR AND WEAPONS PERMITTED BY CHARACTER CLASS

CLASS	MAX ARMOR	SHIELD	WEAPONS
Cleric	any	any	club, flail, hammer, mace, staff, staff sling
Fighter	any	any	any
Paladin	any	any	any
Ranger	any	any	any
Magic-User	none	none	dagger, dart, staff
Thief	leather	none	club, dagger, dart, sling, short bow, one-handed swords

#### SPELL PARAMETERS LIST

This is a listing of spells available to player characters as they gain in level. The following are abbreviations used in the list:

Cmbt = Combat only spell Camp = Camp only spell

Both = Camp or Combat spell

T = Touch Range

dia = diameter rad = radius

All = All characters in combat

r = combat rounds

t = turns

/lvl = per level of caster

targets = aim at each target.

#### **1ST-LEVEL CLERICAL SPELLS**

WHEN	RNG	AREA	DURATION
Both	6	5 dia	6r
Cmbt	6	5 dia	6r
Both	T	1	
Cmbt	T	1	-
Both	0	1	1t
Both	T	1	3r/lvl
Both	T	1	3r/lvl
Both	T	1	1t/lvl
	Both Cmbt Both Cmbt Both Both	Both 6 Cmbt 6 Both T Cmbt T Both 0 Both T Both T	Both 6 5 dia Cmbt 6 5 dia Both T 1 Cmbt T 1 Both 0 1 Both T 1 Both T 1

#### 2ND-LEVEL CLERICAL SPELLS

SPELL NAME	WHEN	RNG	AREA	DURATION
Find Traps	Camp	3	1	3t
Hold Person	Cmbt	6	1-3 targets	4r+1/lvl
Resist Fire	Both	T	1	1t/lvl
Silence 15' Radius	Cmbt	12	3 dia	2r/lvl
Slow Poison	Camp	T	1	1 hour/lvl
Snake Charm	Cmbt	3	All	5-8r
Spiritual Hammer	Cmbt	3	1	1r/lvl

#### **3RD-LEVEL CLERICAL SPELLS**

SPELL NAME	WHEN	RNG	AREA	DURATION
Cure Blindness	Both	T	1	
Cause Blindness	Cmbt	T	1	
Cure Disease	Camp	T	1	- Se a
Cause Disease	Cmbt	T	1	-
Dispel Magic	Both	6	3x3	200
Prayer	Cmbt	0	All	1r/lvl
Remove Curse	Both	T	1	71.1014
Bestow Curse	Cmbt	T	1	1t/lvl

### **4TH-LEVEL CLERICAL SPELLS**

SPELL NAME	WHEN	RNG	AREA	DURATION
Cure Serious Wounds	Both	T	1	
Cause Serious Wounds	Cmbt	T	1	
Neutralize Poison	Camp	T	1	. 1
Poison	Cmbt	T	1	
Protection from Evil 10' Radius	Both	T	2 dia	1t/lvl
Sticks to Snakes	Cmbt	3	1	1r/lvl

#### 5TH-LEVEL CLERICAL SPELLS

SPELL NAME	WHEN	RNG	AREA	DURATION
Cure Critical Wounds	Both	T	1	Like of the
Cause Critical Wounds	Cmbt	T	1	2.0
Dispel Evil	Both	T	1	1r/lvl
Flame Strike	Cmbt	6	1	-
Raise Dead	Camp	3	1	-
Slay Living	Cmbt	3	1	W. C. TI

#### **1ST-LEVEL DRUIDICAL SPELLS** (FOR HIGH-LEVEL RANGERS)

SPELL NAME	WHEN	RNG	AREA	DURATION
Detect Magic	Both	0	1	12r
Entangle	Cmbt	8	4 dia	1t
Faerie Fire	Cmbt	8	8 dia	4r/lvl
Invisibility to Animals	Both	T	1	1t+1r/lvl

#### 1ST-LEVEL MAGIC-USER SPELLS

PELL NAME	WHEN	RNG	AREA	DURATION
Burning Hands	Cmbt	T	1	
Charm Person	Cmbt	12	1	
Detect Magic	Both	0	1	2r/lvl
Inlarge	Both	.5/lvl	1	1t/lvl
Reduce	Both	.5/lvl	1	
riends	Camp	0	All	1r/lvl
Magic Missile	Cmbt	6+lvl	1	THE PERSON
Protection from Evil	Both	T	1	2r/lvl
Protection from Good	Both	T	1	2r/lvl
Read Magic	Camp	0	1	2r/lvl
Shield	Both	0	1	5r/lvl
Shocking Grasp	Cmbt	T	1	
Sleep	Cmbt	3+lvl	1-16	5r/lvl

#### 2ND-LEVEL MAGIC-USER SPELLS

PELL NAME	WHEN	RNG	AREA	DURATION
Detect Invisibility	Both	0	All	5r/lvl
nvisibility	Both	T	1	
(nock	Camp	6	1/lvl	
Airror Image	Both	0	1	2r/lvl
Ray of Enfeeblement	Cmbt	1+.25/lvl	1	1r/lvl
Stinking Cloud	Cmbt	3	2x2	1r/lvl
Strength	Camp	T	1	6t/lvl

<sup>\*:</sup> Highest Level Available in Curse of the Azure Bonds. Normal AD&D Characters have unlimited level advancement in these classes.

#### **3RD-LEVEL MAGIC-USER SPELLS**

SPELL NAME	WHEN	RNG	AREA	DURATION
Blink	Both	0	1	1r/lvl
Dispel Magic	Cmbt	12	3x3	-
Fireball	Cmbt	10+lvl	2 or 3 rad	-
Haste	Both	6	5 dia	3r+1/lvl
Hold Person	Cmbt	12	1-4	2r/lvl
Invisibility 10' Radius	Both	T	2 dia	
Lightning Bolt	Cmbt	4+IvI	4,8	
Protection from Evil 10' Rad	Both	T	2 dia	2r/lvl
Protection from				
Good 10' Rad	Both	T	2 dia	2r/lvl
Protection from				
Normal Missile	Both	T	1	1t/lvl
Slow	Cmbt	9+lvl	5 dia	3r+1/lvl

#### 4TH-LEVEL MAGIC-USER SPELLS

SPELL NAME	WHEN	RNG	AREA	DURATION
Charm Monster	Cmbt	6	1+	-
Confusion	Cmbt	12	2-16, 3 rad	2r+1/lvl
Dimension Door	Cmbt	0	1	
Fear	Cmbt	0	6x3 cone	1r/lvl
Fire Shield (2 Types)	Both	0	1	2r+1/lvl
Fumble	Cmbt	1/lvl	1	1r/lvl
Ice Storm (Dmg only)	Cmbt	1/lvl	5 dia	
Min Globe of				
Invulnerability	Both	0	1	1r/lvl
Remove Curse	Both	T	1	-
Bestow Curse	Cmbt	T	1	1t/lvl

#### 5TH-LEVEL MAGIC-USER SPELLS

SPELL NAME	WHEN	RNG	AREA	DURATION
Cloudkill	Cmbt	1	3x3	1r/lvl
Cone of Cold	Cmbt	0	.5/lvl cone	-
Feeblemind	Cmbt	1/lvl	1	-
Hold Monster	Cmbt	.5/lvl	1-4 targets	1r/lvl

#### **WEAPON LIST**

WEAPONI	121	DAMAGE VS.				
NAME	DAMAGE VS. MAN SIZED	LARGERTHAN MAN SIZED	NUMBER OF HANDS	CLASS		
Axe, Hand	1-6	1-4	1	f		
Bardiche+	2-8	3-12	2	f		
Bastard Sword	2-8	2-16	2	f		
Battleaxe	1-8	1-8	1	f		
Bec de Corbin+	1-8	1-6	2	f		
Bill-Guisarme+	2-8	1-10	2	f		
Bo Stick	1-6	1-3	2	f		
Broad Sword	2-8	2-7	1	f,th		
Club	1-6	1-3	1	f,cl,th		
Dagger	1-4	1-3	1	f,mu,th		
Dart	1-3	1-2	1	f,mu,th		
Fauchard+	1-6	1-8	2	f		
Fauchard-Fork+	1-8	1-10	2	f		
Flail	2-7	2-8	1	f,cl		
Fork, Military+	1-8	2-8	2	f		
Glaive+	1-6	1-10	2	f		
Glaive, Guisarme+	2-8	2-12	2	f		
Guisarme +	2-8	1-8	2	f		
Guisarme-Voulge+	2-8	2-8	2	f		
Halberd+	1-10	2-12	2	f		
Lucern Hammer+	2-8	1-6	2	f		
Hammer	2-5	1-4	1	f.cl		
Javelin	1-6	1-6	1	f		
Jo Stick	1-6	1-4	1	f		
Long Sword	1-8	1-12	1	f,th		
Mace	2-7	1-6	1	f,cl		
Morning Star	2-8	2-7	1	f		
Partisan+	1-6	2-7	2	f		
Pick, Military	2-5	1-4	1	f		
Pike, Awl+	1-6	2-12	1	f		
Quarterstaff	1-6	1-6	2	f,cl,mu		
Ranseur+	2-8	2-8	2	f		
Scimitar	1-8	1-8	1	f,th		
Short Sword	1-6	1-8	1	f,th		
Spear	1-6	1-8	1	f		
Spetum+	2-7	2-12	2	f		
Trident	2-7	3-12	1	f		
Two-Handed Sword		3-18	2	f		
Voulge+	2-8	2-8	2	f		
Composite	7	A COLUMN	Name of			
Long Bow*	1-6	1-6	2	f		
Composite						
Short Bow*	1-6	1-6	2	f		
Long Bow*	1-6	1-6	2	f		
Light Crossbow#	1-4	1-4	2	f		
Short Bow*	1-6	1-6	2	f,th		
Sling	2-5	2-7	1	f,th		
Staff Sling	2-5	2-7	2	f,cl		
		10-		aliana I		

Notes for Weapon List:

+ Polearm

· Must have ready arrows to fire. Two Attacks per round.

# Must have ready quarrels to fire. One Attack per round. f=fighter, cl=cleric, th=thief, mu=magic-user

### **ARMOR LIST**

ARMOR TYPE	WEIGHT IN GP.	AC	MAXIMUM MOVEMENT*	
None	0	10		
Shield, Small#	50	9		
Leather	150	8	12 squares	
Padded	100	8	9 squares	
Studded	200	7	9 squares	
Ring	250	7	9 square	
Scale	400	6	6 squares	
Chain	300	5	9 squares	
Splint	400	4	6 squares	
Banded	350	4	9 squares	
Plate	450	3	6 squares	

<sup>\*</sup> A character carrying many objects, including a large number of coins, can be limited in movement to a minimum of 3 squares per turn.

# TABLE OF EXPERIENCE PER LEVEL

The following charts show the amount of experience a character must earn in order to gain a level in his character class. The charts also list the number of spells that a character can have memorized at one time. Fighters and Thieves can never memorize spells.

Remember that all experience earned by a non-human, multiple-class character is divided by the number of classes the character has. The experience is divided even after the character has reached his maximum level in a particular class. A Human dual-class character only earns experience in his second class. The character cannot use the abilities of his first class until his level in his second class exceeds his level in his first class.

### CLERIC

		HIT	CLERICAL SPELL LEVEL						
LEVEL	EXPERIENCE	DICE	1	2	3	4	5	LEVEL TITLE	
1	0-1,500	1d8	1	-	-	-	-	Acolyte	
2	1,501-3,000	2d8	2			-		Adept	
3	3,001-6,000	3d8	2	1	-	-	-	Priest	
4	6,001-13,000	4d8	3	2	-	-		Curate	
5	13,001-27,500	5d8	3	3	1	-	-		
6	27,501-55,000	6d8	3	3	2			Canon	
7	55,001-110,000	7d8	3	3	2	1	-	Lama	
8	110,001-225,000	8d8	3	3	3	2		Patriarch	
9	225,001-450,000	9d8	4	4	3	2	1	High Priest	
10	450,001-675,000	9d8+2	4	4	3	3	2		

NUMBER OF SPELLS

<sup>\*</sup> Bonus Spells For Clerics with High Wisdom Ability Score

CLERIC'S WISDOM	BONUS SPELLS						
	1 2 3 4				5		
9-12		-	-	-	· TEXTORIES		
13	+1	-	-	-			
14	+2	-	-	-			
15	+2	+1	*	-			
16	+2	+2	-	-			
17	+2	+2	+1	-			
18	+2	+2	+1	+1			

Note that these bonus spells are only available when the cleric is entitled to spells of the applicable level. Thus a 6th-level cleric with a Wisdom of 18 can memorize the following spells:

NUMBER OF SPELLS 1 2 3 4 5

6th-Level Cleric with 18 Wisdom 5 5 3 - -

#### **FIGHTER**

LEVEL	HIT EXPERIENCE	DICE	LEVEL TITLE	
1	0-2,000	1d10	Veteran	
2	2,001-4,000	2d10	Warrior	
3	4,001-8,000	3d10	Swordsman	
4	8,001-18,000	4d10	Hero	
5	18,001-35,000	5d10	Swashbuckler	
6	35,001-70,000	6d10	Myrmidon	
7	70,001-125,000	7d10	Champion	
8	125,001-250,000	8d10	Superhero	
9	250,001-500,000	9d10	Lord	
10	500,001-750,000	9d10+3		
11	750,001-1,000,000	9d10+6		
12	1,000,001-1,250,000	9d10+9	1	

(See notes, next column...)

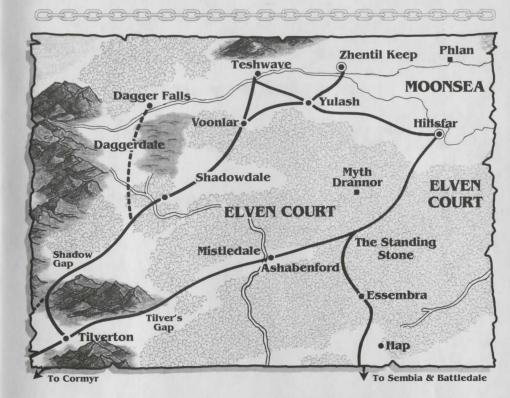
<sup>#</sup> A Shield subtracts 1 AC from any armor its used with

PA.	LADIN EXPERIENCE	HIT DICE	NUMBER O CLERICAL S		EL LEVEL TITLE
1	0-2,750	1d10	Da .	-	Gallant
2	2,751-5,500	2d10			Keeper
3	5,501-12,000	3d10	77	-	Protector
4	12,001-24,000	4d10	111 -	-	Defender
5	24,001-45,000	5d10	80.	-	Warder
6	45,001-95,000	6d10		-	Guardian
7	95,001-175,000	7d10		-	Chevalier
8	175,001-350,000	8d10	15.00		Justiciar
9	350,001-700,000	9d10	1	-	Paladin
10	700,001- 1,050,000	9d10+3	2		
11	1,050,001- 1,400,000	9d10+6	2	1	

KA	NGER	DRUIDI		R OF SPELLS C & MAGIC- PELL LEVEL		
LEVEL	EXPERIENCE	DICE	1	1	LEVEL TITLE	
1	0-2,250	2d8	-	-	Runner	
2	2,251-4,500	3d8			Strider	
3	4,501-10,000	4d8	-	-	Scout	
4	10,001-20,000	5d8		-	Courser	
5	20,001-40,000	6d8		-	Tracker	
6	40,001-90,000	7d8		-	Guide	
7	90,001-150,000	8d8		-	Pathfinder	
8	150,001-225,000	9d8	1	-	Ranger	
9	225,001-325,000	10d8	1	1	Ranger Knight	
10	325,001-650,000	11d8	2	1	Ranger Lord	
11	650,001-975,000	11d8+2	2	2	Day on the	

MA	GIC-USEK  EXPERIENCE	HIT DICE					LEVEL TITLE	
1	0-2,500	1d4	1	-	-		-	Prestidigitator
2	2,501-5,000	2d4	2	-	-	-	-	Evoker
3	5,001-10,000	3d4	2	1	-	-	-	Conjurer
4	10,001-22,500	4d4	3	2	-	-	-	Theurgist
5	22,501-40,000	5d4	4	2	1	-	-	Thaumaturgist
6	40,001-60,000	6d4	4	2	2			Magician
7	60,001-90,000	7d4	4	3	2	1	-	Enchanter
8	90,001-135,000	8d4	4	3	3	2	-	Warlock
9	135,001-250,000	9d4	4	3	3	2	1	Sorcerer
10	250,001-375,000	10d4	4	4	3	2	2	Necromancer
11	375,001-750,000	11d4	4	4	4	3	3	Wizard

TH	EXPERIENCE	HIT	LEVEL TITLE
1	0-1,250	1d6	Roque
2	1,251-2,500	2d6	Footpad
3	2,501-5,000	3d6	Cutpurse
4	5,001-10,000	4d6	Robber
5	10,001-20,000	5d6	Burglar
6	20,001-42,500	6d6	Filcher
7	42,501-70,000	7d6	Sharper
8	70,001-110,000	8d6	Magsman
9	110,001-160,000	9d6	Thief
10	160,001-220,000	10d6	Master Thief
11	220,001-440,000	10d6+2	STYRE IN SOUTH A ME
12	440,001-660,000	10d6+4	and the set of the



# THE DALELANDS AREA OF THE FORGOTTEN REALMS

Curse of the Azure Bonds

Adventurers Journal













### INTRODUCTION

— or —

# What Are We Doing in Tilverton, Anyway?

# Journal Entry 1

"I am beginning a new journal. My old journal is gone, along with all of the party's equipment. I write here to try to make some sense out of our spotty memories.

"We had all agreed to come south to Tilverton to seek the lost princess, Nacacia of Cormyr. Tilverton is on the border between the Dalelands and Cormyr, and was the last place the princess had been spotted.

"Rumor was that King Azoun's youngest daughter, the Princess Nacacia, ran away from the royal household Of Cormyr almost a year ago. She fled an arranged marriage and ran off with a cleric from Tilverton named Gharri of Gond.

"The latest word was that Nacacia and Gharri had a falling out and that she was seen near Tilverton recently. The king had a large reward out for Nacacia's return. A smart group of adventurers like ourselves could make some powerful friends if they found the princess and returned her to the king.

"Somewhere along the road to Tilverton we were attacked. The brigands must have been invisible, because some of our party went down before we knew what was going on. I vaguely remember dark faces in evil looking helmets firing crossbows into our midst. The crossbow hits were not fatal, but every hit seemed to drop its target. I remember getting hit in the arm. The wound

blazed like fire. My head swam. Just before I blacked out, I though that this was a bad end for such experienced adventurers.

"Now we awake in Tilverton with our wounds healed. Our equipment is gone, but we have found a stash of coins. One of our first priorities must be to buy new equipment.

"I overheard a servant mention the date, but I'm not sure I believe it. If the servant speaks true it is almost a month since the ambush. Almost anything could have happened in that time.

"It seems that almost anything did. Each of us awoke with five azure blue symbols imprinted on our sword arm. The symbols are not tattoos, they seem to exist below the skin. They occasionally feel like they're moving.











"We have devised a plan of attack. Our spell-casters will prepare their spells. We will purchase some new arms and armor. Then we are going out into Tilverton and find out what is going on. Someone must know. And I don't care if we have to roust every sage, priest, and bartender in this town to find out.

"These are some random printed notes I have collected. Their information may be important on our journey. My journal notes continue on page 10.



# A BARD'S NOTES ON PHLAN AND THE POOL OF RADIANCE

The City of Phlan had risen to prominence, and then fell beneath an overwhelming tide of evil monsters. The ruined city was con-

trolled by a powerful entity, known only as 'The Boss.'

While 'The Boss' looked outward toward even greater conquests, human settlers landed and created a foothold on the edge of Phlan.

Adventurers flocked to the city in hopes of claiming a portion of the Phlan's fabled wealth.



**Amulet of Lathander** 

The battle to cleanse Phlan was an epic struggle. First, adventurers cleared the city, block by block. Then, they found and defeated the concentrations of evil monsters and men in the wilderness around the city. Finally, adventurers assaulted the castle where the evil leader held sway.

When the adventurers finally battled their way into the deepest chamber of the castle, they discovered that the infamous 'Boss' of Phlan was an evil spirit named Tyranthraxus the Flamed One.

Tyranthraxus had possessed the body of

a great bronze dragon and had transported the mystical 'Pool of Radiance' into his lair. The pool was an extra-dimensional portal which gave Tyranthraxus access to information and power from beings on other planes.

Tyranthraxus used his power to augment the dragon's already fearsome combat capabilities. He was also protected by a squad of powerful fighters with magical arms and armor. The adventurers triumphed over Tyranthraxus and his minions only after the most heroic of combats.

When Tyranthraxus was defeated he did

not die. His naked spirit rose from the body of the dragon and was drawn back through the Pool of Radiance. The pool drained away and the power of Tyranthraxus was broken. Phlan was free.

Like most heroes, however, the adventurers who freed Phlan did not stay around. It is known that they took a boat from Phlan to the City of Hillsfar across the Moonsea. From there it is rumored that they traveled south and west in search of further adventure.



### Journal Entries

These entries include items which adventurers might copy or file in their journal as they travel. During the game these entries are referred to by number. When the game refers to a Journal Entry, read the specific entry and place a checkmark in the box to keep track of which entries have come up in the game. Do not read ahead to other Journal Entries; some tales are false, and may lead your adventurers astray.

# ☐ Journal Entry 2

The assembled dragons glare down upon the party, three ancient dragons of each color: red, green, blue, black, and white. In a booming voice you hear one say, "Mortals, you have chosen a very bad time to confront us. Flee for your miserable lives now, and we shall consider letting you live."

As you consider their magnanimous offer, you hear a great beating of wings. Several dragons quickly push you to the rear, trying to hide you from view. The rest bow their heads in supplication. The gigantic, queen of evil dragons lands amidst the assembled throng. Her five heads scan the gathering - Tiamat has arrived.

# ☐ Journal Entry 3

"I'm afraid that I know all too well what those bonds signify. I was bonded once as well.

"The story began when a Master Harper wanted to make sure that his work would be preserved in pristine form. He was revolted at the thought of his songs and stories being corrupted and changed over time,

as all performing arts eventually are. He attempted an experiment to create a kind of flesh golem, a simulacrum of a human being, that would be an immortal vessel for all of his work. In this way he hoped to cheat the effect of time.

"Unfortunately, the Master Bard made a mistake during the creation of the vessel and one of his assistants was killed. When the Conclave of Harpers found out about the experiment, and the reasons behind it, they were appalled. The Conclave stripped the Master Bard of his powers, his magical objects, and his name. They wiped his songs and stories from the collective memories of the entire Realm. It was as if he had never existed. Then, they trapped him in a pocket dimension, and left him there. The Conclave thought the now nameless bard was effectively banished.

"However, a powerful group of magicians and monsters re-created some of the nameless bard's experiment. They tracked the nameless one to his dimensional prison and offered to help him build his vessel. In exchange, the group would have a hand in defining the vessel's "instructions." The nameless bard's obsession with his work blinded him to the evil intent of the group. He agreed to build another vessel.

"I was the result of their efforts. In order to bring me to true life, they needed to sacrifice a being of truth and goodness. The deamon Phalse kidnapped my companion, Dragonbait, from another dimension. Dragonbait is a Saurian; he is the otherworldly equivalent of a Paladin.



"However, with the aid of the nameless bard, Dragonbait was able to thwart the evil ones by gifting me with a portion of his spirit. The nameless one sacrificed himself and engineered Dragonbait and my escape from the evil ones.

"After our escaped I woke up in a strange place, with manufactured memories and symbols such as yours on my arm. Don't worry. My bonds are gone, and I am now fully my own person.

"In order to remove my symbols, I had to overcome the compulsion of the bonds. Each bond is like a magical geas put on you by the person or group represented by the symbol.

"Your only hope is to destroy the person or group that was involved in creating your bonds. I see the "mouth in hand" symbol of Moander on your arm. Perhaps we can cooperate.

"I am here because of the rumors that Moander is threatening to return again. The cultist of Moander were some of the evil ones involved in my bonding. Since you are here and carry his bond, I assume that he has managed to gather enough power to attempt his return.

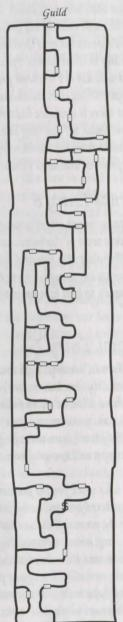
"I know that the new altar of Moander is somewhere in this ruined temple. This is his original holy place on our Plane. Let Dragonbait and I help you. We have battled this evil before."

# ☐ Journal Entry 4

A map marked Sewers.

KEY:

Door





# □ Journal Entry 5

"We Rakshasa are very fond of gambling. I had been having a streak of bad luck and gone through most of my possessions. Recently, I discovered that Birsheya had been cheating in those games. However, the Clan Lord will not act without proof. Birsheya guards the clan storehouse and I know that there is evidence hidden there. If you help me break in, you may select whatever you want from the storehouse, I just want the proof of Birsheya's cheating."

# □ Journal Entry 6

"The statue in my wheelbarrow was my son. We were west of Teshwave when we spotted a Beholder. We ran and hid, but my son was not quick enough. I have been begging for money to heal him since then. Could you help?"

# □ Journal Entry 7

"I am Fzoul Chembryl, high lord of the Dark Shrine. My 'precious mages', as you call them, have allowed me to follow your minion. Dexam, you overstep your authority. My mark is on these people, and the Imperceptor will know of my work in due time.

"It is I who work for the greater glory of Bane. The powers granted us by Bane, combined with the power of the secular magicusers, will bring about a Banite Hegemony in the Realms, and these bonded tools are central to the consolidation of our power. With them I hope to be able to control and avoid the traps set in magical items by the

lawful and the good. The bonded ones are under my control and authority and will remain so for as long as I live."

# □ Journal Entry 8



# □ Journal Entry 9



- 1. Flaming aura.
- 2. Can possess other bodies.
- 3. Involved with the Pool of Radiance.

# □ Journal Entry 10

"I have been laughed at and abused since I first came to Phlan, but now my true genius shall be seen. In the caverns beneath us are the nucleus of my fanatical army. In the river are my dragon navy and soon the gargoyles shall arrive to control the air. I shall let you live long enough to see my victory over the Flamed One. Then you shall be sacrificed to my greater glory." He laughs maniacally as you are led away.



# ☐ Journal Entry 11

"Your arrival is well timed. We expect the king to fall into our backup trap. It is unfortunate that you attacked the wrong target. But let me introduce the man you tried to kill." He gestures over to two prisoners, tied up against the wall. One is a thin bearded man and the other is a young woman, with a tattered purple sash.

"The man you tried to kill is Giogi Wyvernspur, an excellent mimic." Turning to Giogi, "Perhaps you could give us another rendition of the king's voice.' Giogi looks at you and blanches.

"Also, let me introduce the woman who made the king's arrival possible, Princess Nacacia."

At this point, the princess slips her bonds, sweeps up a handy club and brains the leader. "Quick," she yells, "dispose of his guards before the leader can evoke your bonds!"

# ☐ Journal Entry 12

Dimswart says, "My name is Dimswart the Sage. I am happy to meet you, though I wish it were under better circumstances.

"I knew some other people who had bonds similar to yours and have spent some time studying them. I see that some of the symbols are missing, however, I would suppose that originally there were five.

Essentially, the symbols are power signs of five powerful factions that have banded together.

"Needless to say, they are all extremely evil. Their common purpose is to enhance their collective power. However, if this bonding follows the previous pattern, and with Moander and the Fire Knives involved I have little doubt that it will, each of the evil powers has it's own use for you, to the detriment of the others. That is your greatest advantage.

"I have personal knowledge of one of your bonds. The hand with a mouth is the symbol of Moander. His aspect was destroyed the last time he tried to enter this plane. It's probable that Mogion, his surviving High Priestess, has placed the symbol on you as part of her attempt to bring him back.

"I know little more than the identity and some rumors about the other symbols. The Z encased in a circle on a triangular field is the symbol of the Zhentrim, our hosts I'm afraid. It is said that they have a great hoard of lawful good weapons and magical items hidden somewhere. I was attempting to find out where it is when I was captured. I have determined that the hoard is not at Zhentil Keep. It is rumored that Fzoul Chembryl, the leader of the Zhentrim, is attempting to bring persons of good alignment under his power so that he can use these devices.

"The half moon with three bars is the sign of Dracandros. He is a mighty Red Wizard of Thay, but he has been banished for having an overweening ambition untempered with any sense of tact or timing. It is said he has an obsession with dragons, hence his name. His symbol also resembles that of



Elminster of Shadowdale. Dracandros obviously hopes that he can be as powerful as Elminster someday.

"Finally, the claws of flame are the symbol of Tyranthraxus, the flamed one. I thought that it would take him much longer to recover after the recent events in Phlan. His is the greatest threat, as his ambition is the domination of the entire Prime Material Plane, and he controls the Pool of Radiance, which must still exist if he is back.

"To finish off Tyranthraxus you will need three magical artifacts. I know that they have been distributed amongst three of the powers that have bonded you. One of the artifacts, the Amulet of Lathander, is somewhere here in Zhentil Keep.

Dracandros has the Helm of Dragons near Haptooth and Mogion controls the Gauntlet of Moander at Yulash. None of these items are of any use except when they are in the vicinity of the Pool of Radiance. Unfortunately, I don't know how their magic works.

"I'm afraid I won't be of much use to you in terms of fighting power. However, I have been adventuring before and know how to stay out of the way."

# □ Journal Entry 13

"It has been deemed necessary to call upon the Mulmaster Beholder Corps to counter the dragons now infesting the River Tesh. Because of the corps destructive impulses, all Zhentrim operative between Teshwave and Dagger Falls are ordered to withdraw from the area. No benefits will be paid to the widows and orphans of those who ignore this order."

# ☐ Journal Entry 14

The man with no name begins to glow and change. His features become evil and calculating. "Nameless opposed me as you do," the man-form says. "Now his shell protects my fiery essence. The time has come, bow to your new master - bow down to Tyranthraxus!" As he laughs, the bonds on you arms glow brightly. You feel your knees bend as you bow down before him.


# □ Journal Entry 15

"There, Great Ones, you can see that they are part of Elminster's plot to destroy all dragonkind in retaliation for the Dragonflight. You may have these assassins as a sign of my good faith in warning you. You can see on their arms the sign of Tyranthraxus, the enslaver of dragons. This sign marks them as the servants of the enslaver, as well as being pawns of Elminster!"

One Dragon, however, says, "You have not convinced me. I see the glowing bonds on these mortals. I have heard that similar bonds were used to control a warrior that attacked Mistinarperadnacles Hai Draco. I think you control these mortals with their glowing bonds. Free them and then we may judge their actions."

Dracandros says, "But, if I free them, they will attack you!"

The Dragon says, "The few of them... against the many of us! We are not afraid. Or is it you who are afraid of them? You



should not be. For if you lie, you should be afraid of me!" With that a drop of smoking acid escapes from the dragon's mouth past his evil, toothy grin!

Dracandros recoils from the dragon and turns to the party. He speaks a meaningless phrase and his symbol slowly disappears. The party is free of another bond.

# □ Journal Entry 16

"The creatures of the deeper caverns have begun to awake. In deference to me, they have made a present of a great artifact. It is one of the three needed to slay the Flamed One permanently. He betrayed me back in Phlan, but now I shall gain revenge. As soon as we have disposed of the Zhentrim we can turn our attention to Myth Drannor and my enemy."

# ☐ Journal Entry 17



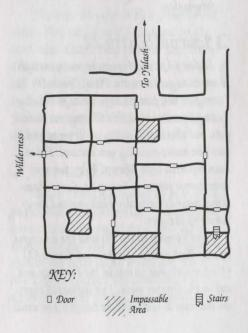
# □ Journal Entry 18

"That bond you wear — the one with the crescent moon — bears a very close similarity to Elminster's symbol. Now Elminster is not the type of man to take kindly to someone claiming that they'd been bonded by him. So, if I were you, I'd slip out of Shadowdale and sail down to Ashabenford. Then I'd work my way south until I found a certain red wizard's tower. After that I'd get him to remove the bond. Or you could hang around here and get turned into a newt by Elminster."

# □ Journal Entry 19

As the cleric casts the spell, the bonds begin to glow brightly. Arcs of blue flame shoot out from them and strike about the room. The characters begin to writhe in extreme pain. The cleric ceases the spell, "These bonds fight my powers, removing them is beyond me. I wish you better luck. Go with Gond."

# □ Journal Entry 20







# □ Journal Entry 21

Alaterian,

Hey, you may be my brother, but if I don't get that 300 gold pieces you owe me I'm gonna come after you with a bastard sword. I don't care if you are a member of the Black Network. They can't watch you all the time. I've still got a few tricks of my own that I can use on a slime ridden, otyugh like you.

Otherwise, Mom and Dad are fine. Sis is getting too big for her britches. I may head down to the village of Hap to look into rumors of a gathering of Black Dragons.

When're you coming back to Essembra? Your wife Lilian wants to know.

By the way, I'll take her instead of the money.

Your loving brother, Myrixelets

# □ Journal Entry 22

"I don't know why you're crazy enough to want to go down the Pit of Moander, but I can give you free passage through the city. I can guarantee that Red Plumes not molest you, but this is still a city under siege and I can't be nurse-maiding you around. It has been reported that Zhentil Keep has sent some terror teams to annoy us. Some shambling mounds have also been spotted somewhere to the east.

Here's a map to the Pit and the locations of our checkpoints. (see Journal Entry 52) You are welcome to rest in the barracks and eat in the trooper mess. I've indicated them on the map as well. Oh, be careful, the walls

and pavement in Yulash have endured some great strains recently, I can't vouch for their stability in most areas of the city."

# □ Journal Entry 23

"Ok, here's the scoop. Ya got yer condemned prisoners, them's as admitted they was guilty. They has ta fight the monsters with out no weapons—we give ya three to one if ya choose the prisoners, straight even if ya choose the monsters. On the other hand, ya got yer accused criminals, them's as said they was not guilt; they gets ta keep their weapons as they're fightin' to see if Bane will judge them as worthy. We give ya two to one on either side. Just set yerself and pays yer money. Only need one platinum piece to play."

# □ Journal Entry 24

The letter reads, "Hail Harper's Friend, we must warn you that Dracandros of Thay seeks to use you against dragonkind. To protect yourself you should seek a deadly blade that he has secreted in the caves below his tower. Still avoid the dragons if possible, they are quite deadly."

The letter is unsigned.

# □ Journal Entry 25

"We spirits of Myth Drannor have grown weak over the centuries. We can now do little but observe. We ask for your help. In return let me reveal to you a secret power of the Thri-kreen. Within this building is a



glowing red web. If you speak the word "Krrkik" while standing before it, then walk into it, you will gain great strength. I have seen many of the Thri- kreen do this."

# □ Journal Entry 26

"The men had been paralyzed by a spell cast by an invading cleric. He was after the prisoners held in the leader's room to the south. Luckily he had finally been overcome in this room."

# □ Journal Entry 27

The wounded men moan in terror about a hammer wielding maniac and a room suddenly filled with flashing blades. They hope the leaders two prisoners are worth their trouble.

# □ Journal Entry 28

Zhentrim troops that have tried to reach Dagger Falls via the River Tesh have been consumed by a dragon lying beneath the waves. It was awakened by someone from Phlan who was betrayed by Zhentil Keep. He must still be somewhere near Dagger Falls, since the attacks have been recent.

# ☐ Journal Entry 29

The unburned part reads, "... our ally can control flame, skip from body to body and exhibits an array of extra-dimensional powers. It is my conclusion that the Flamed One can be none other than Tyran..."

# ☐ Journal Entry 30

"So, these are Fzoul's little secret. Very interesting. As the representative of the TRUE priests of Bane, I shall deliver you to Mulmaster and to the grand Imperceptor.

"Once in Mulmaster, I will examine these bonds in my laboratory, to your extreme discomfort I'm afraid. But, you may be comforted that during the final procedure, the one that will result in your death, the pain will not go on for more that two, or perhaps three, weeks.

"Once I have uncovered the secret of these bonds, the Imperceptor will be most angry with his dear little Fzoul, and we may finally rid ourselves of this heretic and his precious mages."

# ☐ Journal Entry 31

"You were brought in by a group in red robes. They said they'd found you on the road, near death. They paid for your rooms in advance, so you can stay as long as you'd like. You had those tattoos when you came in, but I've never seen anything like them. Filani the sage could help you though, you should go see her, two blocks north."

# ☐ Journal Entry 32

You are rudely questioned by two of the guards and their commander. For every yes answer you give one of the guards sneers knowingly and marks it down. For every no answer the other guard snorts and marks it in a different ledger. The commander writes down all of your party's vital statistics





including where you came from and your names. Anytime you ask them about their questioning they all turn, sneer, and the commander says, "We are preparing a file on you, this is strictly routine."

# □ Journal Entry 33

"I am Caemir and my ancestors lived and died here in Myth Drannor. I have been plagued recently by evil dreams of my grandfather's tomb being turned into a nest for foul spider things. If you will help me lay his spirit to rest, I will give you this bow which he made." He shows you an exquisitely crafted bow that radiates powerful magic.

# □ Journal Entry 34

"Yeah, well, watch yourself because there's lots of holes ya can't see and walls that are about to come down and brain you. The Red Plume's are crawling all over the place—and they have orders to kill any looters they find. You want to know where the Pit is? You're crazy. Its in the north wall of the northeastern quadrant of the city. That place is enough to make you loony though. Some Red Plume's have jumped ship rather than go on guarding the place. Oh, yeah. The Plumies have set up some checkpoints all over the city. There's one just in front of The Pit and one at the commanders HQ, Can we go now?"

# □ Journal Entry 35

The letter reads, "Friend, we have come upon more news for you. To slay the accursed Flamed One who holds the most powerful of your bonds, you will need three items, the Helm of Dragons, the Gauntlet of Moander and the Amulet of Lathander. Each is held by one of those controlling your bonds. Without these he will be able to ignore your most powerful attacks."

The letter is unsigned.

# □ Journal Entry 36

"We've been here for almost a month whipping these bugbears and wargs into shape. Now you've got the easy part. We can't lead these monsters against Dagger Falls, otherwise they would realize that the Zhentrim were behind this. So you take the beasties to Dagger Falls and attack the city. We'll have a "rescue force" of Zhentil Keep troops arrive soon after and repulse your attack. Then we'll occupy the city as heroes and you'll be paid most handsomely. Well, we're off to Teshwave, good luck."

# □ Journal Entry 37

"This passage was used during funerals by those in the temple. They would transport the deceased remains from the temple to the burial glen through the passage. The passage comes up in a back room of the temple.

"If you try to approach the Temple on the path to the north, or through the ruins to the east, Tyranthraxus minions will spot you and he will be waiting. He does not yet know about this tunnel."



# ☐ Journal Entry 38

"You bear the symbol of five different organizations. Three I recognize, one I've never seen and the last causes me some concern. The flame and dagger is the symbol of the Fire Knives, a group of assassins who last operated out of Westgate. That group had been destroyed, so they must have a new base of operation. I fear I do not know where.

"The mouth in the palm is the symbol of the god Moander. This god was banished from the world, but he reappeared briefly as a pile of filth. It laid waste to a section of the city of Yulash before its defeat. The cult's color of choice is green.

"The ornate Z in the triangle is the symbol of the Zhentrim, the Black Network. These are an evil alliance of priests, mages and thieves operating out of Zhentil Keep. Some say that they run Zhentil Keep.

"The Flaming symbol I've never seen, so I can give you no information. The last symbol, with the crescent moon, bears a disturbing similarity to a powerful sage in Shadowdale. For my own safety, I'll say no more about it.

# ☐ Journal Entry 39



# □ Journal Entry 40

Because of the incursions along the River Tesh by Zhentrim forces, all allies are ordered to gather in the caverns beneath the falls. The dragons should be able to hold back the beholders, but I expect Zhentrim troops to follow up the attack. As pay I pledge the standard portion when we loot Teshwave, Voonlar and Zhentil Keep. The plan is nearly complete, come at once.

Signed, Lord Porphyrys Cadorna

# □ Journal Entry 41

The paper is heavily soiled, but you can make out, "... Knives untrustworthy, cultists unreliable, wizard insane and T seems very dangerous. Expect little reliability from the New Alliance, especially over the bonded subject. Will need to set up our own observation team. Per ..."



# □ Journal Entry 42

The letter reads, "Friend of the Harpers, we are working to provide you with allies. We have arranged for a rather unusual harp player to meet you in Zhentil Keep. In the village of Hap, the mage Akabar Bel Akash works to counter Dracandros. Finally, two excellent warriors have been sent to the Pit to aid you." The letter is unsigned.

# □ Journal Entry 43

An important man from Phlan escaped proper justice. A traitorous Council member, named Cadorna, was raised from the dead and has flown to Dagger Falls.

# □ Journal Entry 44

"I am the current leader of the Swanmays, since Kith and Belinda disappeared on the Great Glacier. We need someone to infiltrate the Red Wizard's Tower and we heard that Dracandros was looking for a party bearing those symbols on your arms.

"Dracandros has gathered all the Black Dragons in the area to his tower. We need to get a special piece of one of them. If you accept our mark you will be eligible for a share of our reward. I have influence with several families that are guarding these caves, so I can get you to the tower. Once there, we would be most happy if you could get us a part of a dragon's heart, or, at least get them to leave the tower."

# □ Journal Entry 45

The centaurs recently had a brush with spiders and Thri-kreen. These monsters were heading north, apparently on a treasure hunting expedition. They were probably headed for Myth Drannor. The Thri-kreen can avoid arrows and their phase spiders are unhittable after they strike.

# ☐ Journal Entry 46

Most Respected Mogion of Moander, The Red Wizard Dracandros has provided a magical sending to me, alerting me that you are planning to exterminate the subjects of our little test. While I realize that you are among the survivors of not only a banished god but an earlier alliance, I must protest strongly your intention to eradicate our subjects before they are fully tested.

If you carry out this mad plot and slay our pigeons, then Dracandros, myself, and Lord T will all be forced to hunt you down and slay both you and anything you choose to bring onto this plane. Do not doubt that we can do so. Remember that I represent a more active power that is still at work in this part of the Realms, and will take poorly to your hostile actions. Once the subjects have been fully tested, then we may slay them.

One more thing: I performed the requested research for you, and you are wrong. It is only the gauntlets, not the appearance of Moander himself, which can devour the Pool of Radiance. This further



weakens your argument to bring
"old moldy" back onto this plane.
Yours in darkness,
Lord Fzoul Chembryl of Bane,
Zhentil Keep

# □ Journal Entry 47

Near the city of Dagger Falls is the waterfall it was named after. Behind it are deep caverns, abandoned until recently.

New activity suggests that a man raised from the dead has taken them over. Dark things are beginning to awake in response.

# □ Journal Entry 48

"You have done well, my pets. The three artifacts that can do me harm are now in my possession. More importantly, the bonds you wear can act as the Pool of Radiance does. With them I can transfer into any of your bodies and use it for as long as I need to. Then, should the body be killed, I can transfer through the bond and back to the Pool — or to another of your bodies. I must thank you for the great freedom you have afforded me. Now come along and we will dispose of those dangerous objects."

# ☐ Journal Entry 49

A Dark Journey: The four dark elves take you down a long sloping corridor. After many hours, you have descended many miles and begin to pass massive black mushroom forests and a few bizarrely shaped buildings.

Finally, you reach a glowing cavern, with a large temple in the center. The dark

elves march you up into the heart of the temple. In an onyx walled room is a perfect, silvery web. In the center of the web is a giant black spider. The spider speaks in a raspy, hollow voice.

"Greetings. I represent the god of the dark elves. You are my prisoners. Your choice is simple, you may be my slaves, or be my lunch."

As you consider retreat, huge stone blocks seal the entrance. A tittering laugh echoes through the room.

# ☐ Journal Entry 50

Olive says, "Well now, aren't we a fine bunch of adventurers. My name is Olive Ruskettle and I know a bit about those tattoos on your arms. A pal of mine had some similar marks a while back. I wonder where she is...

"Listen, you've got to get hold of the Amulet of Lathander. There is a man who could help you but he's been captured and is being held prisoner inside the temple. His name is Dimswart the Sage and he helped that friend of mine I told you about. I have a secret way into the temple. What do you say?"

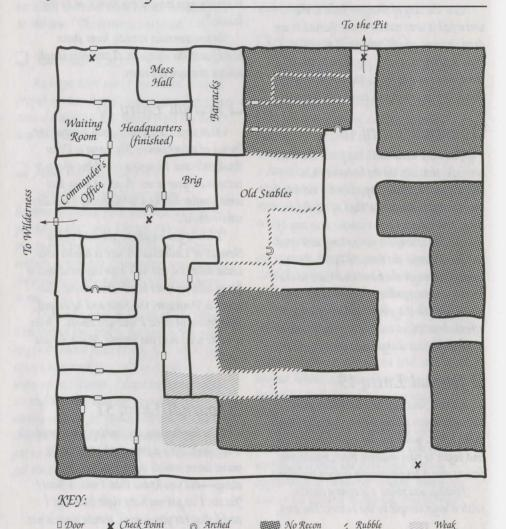
# ☐ Journal Entry 51

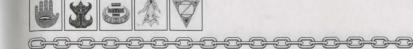
"The human you are looking for named Dimswart. He's a very good sage, and a music lover, which is why we get along—did you know that I was a Bard? Yes sir, I've got my harp right here and I could sing for you—well, maybe now is not the time. Anyway, Fzoul Chembryl has cap-





□ Journal Entry 52





# ☐ Journal Entry 53

Suddenly the roof vaporizes and King Azoun, his wizard Vangerdahast and a troop of royal guards descend into the room. One of the guards points at your party and says, "Those are the ones who tried to kill you, your highness."

The princess leaps up and stands between you and her father. "They were under the Fire Knives' control, they couldn't help themselves. Besides that, they saved me."

The king looks at you and at the princess, "Well, the fact remains that you attempted to kill me. Also, it looks as though you wear more controlling bonds. I will not slay you, but you are banished from all Cormyr lands."

The royal guards come up and begin escorting you out. Suddenly the far door opens and Gharri of Gond steps unsteadily into the room. As you leave the room, you see the princess run over to him and they embrace. Heading out of the hideout you hear the king saying, "Nacacia, time for you to accept the duties of a princess."

The voices fade.

You are taken to the outskirts of town and the guards leave. As you decide on your next move, a horse pounds out of the gate, bearing Gharri and Nacacia. She waves as they race north.

# □ Journal Entry 54

Foundation

The princess has been talking with the slightly recovered leader. With a dagger to his throat he croaks, "All right, I'll release them." He mouths a meaningless syllable and your bonds fade.

### ☐ Journal Entry 55

"Your aid of one of our fellows in Tilverton was much appreciated. In return we must warn you that Fire Knives are watching the forest roads for you. Also the Flamed One, in the ruins of Myth Drannor seems to be taking an interest in you. Finally, something malignant seems to be watching the Standing Stones. Beware and Good Luck."

# □ Journal Entry 56

The man says, "Ask me not my name, for names are but labels men apply to that which they do not understand. I know of your bonds, and of your struggle to free yourself, for I helped create the first bonds what seems now so long ago.

"Your last bond, that of Tyranthraxus the Flamed One, is the most dangerous. Whither you know it or not, you are closer to eternal slavery now than ever, for Tyranthraxus need no longer share his power over you with others, he can turn his full fury to making sure that you do not ever escape.

"Your only hope is to catch the flamed one by surprise and deal with him before he can evoke the power of your bonds.

# □ Journal Entry 57

"It is good to speak with those with confidence enough to deal. My clan has taken this spot as a place to rest for a few mortal lifetimes. But, the Flamed One,
Tyranthraxus, has stolen our followers and threatened my clan. His power is such that





we cannot attack his temple directly, though we hate him with great passion.

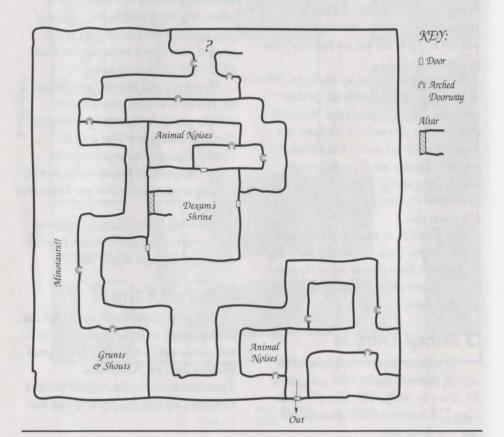
"Now to our deal. You wear the Flamed Ones mark, but I have been told you are his enemy. When you attack his temple we will bend our power to reclaim our followers. That may weaken him enough for you to be victorious."

# ☐ Journal Entry 58

The letter is written in a crabbed script, "I have deemed the Displacer Beasts to be too weak for my needs. You are instructed to continue their training in the mountains near Tilverton. It would take too many of them to lay waste to the Dalelands, but I don't want them destroyed when the dragons begin their flight. You will be contacted periodically with new instructions."

The letter is signed with a symbol that matches the crescent moon bond on your arm.

# ☐ Journal Entry 59



### Tavern Tales

These entries include items which adventurers might overhear while traveling and meeting other people. During the game these entries are referred to by number. When the game refers to a Tavern Tale read the specific entry and place a checkmark in the box to keep track of which entries have come up in the game. Do not read ahead to other Tavern Tales; some tales are false, and others are important clues that are based on when and where you read them.

### ☐ Tavern Tale 1

Both the Princess and the King are in town in disguise.

### □ Tavern Tale 2

A flame wreathed giant walks the Elven Court. He only fears three ancient artifacts. One may lie below a waterfall to the north.

# □ Tavern Tale 3

Many soldiers think the Pit is spooky. Some have gone AWOL rather than be put on guard duty there.

### □ Tavern Tale 4

The city's sewer is among the more dangerous in the Dalelands.

### □ Tavern Tale 5

Groups of red robed assassins have been patrolling the forest trails.

### □ Tavern Tale 6

A merchant adventurer named Akabar headed south to investigate Hap. A female adventuring group also headed in that direction.

### □ Tavern Tale 7

With Teshwave in Zhentrim hands the river has become dangerous to travel.

# ☐ Tavern Tale 8

The Princess always has some piece of purple clothing on, that's how to spot her.

### ☐ Tavern Tale 9

Someone passed through recently with something he was sure would destroy the plants. He was waving a wand about.

### □ Tavern Tale 10

There's a trap door in the altar which soldiers use to deposit all magic items from their raids.

### □ Tavern Tale 11

A mercenary group from the south was slain by river pirates recently.

# □ Tavern Tale 12

With all the war going on, the rivers are getting dangerous to travel. Dragons and beholders have been seen along the Tesh.

# □ Tavern Tale 13

I hear there are Zhentil Keep terror teams in the area.





### □ Tavern Tale 14

Elminster of Shadowdale passed through in disguise, heading for Teshwave. He may be checking on the river dragons.

### □ Tavern Tale 15

Shamblers will smother you if they can grab you. Have to hack them to pieces quickly.

### □ Tavern Tale 16

Bane likes beholders. Anyone else who gets close to them will die. Best to keep your distance. If you see more than three, then they're probably scouts for the Mulmaster Beholder Corps — flee for your lives!

### □ Tavern Tale 17

Plants have a tendency to walk around here. Nastiest are the Shambling Mounds.

### □ Tavern Tale 18

Buccaneers are raiding the Moonsea again. Ship travel is getting dicey.

### ☐ Tavern Tale 19

The city was devastated by troops from Zhentil Keep and now all the roads are heavily patrolled.

### ☐ Tavern Tale 20

Watch out for falling buildings and sink holes in the rest of the city.

# ☐ Tavern Tale 21

Creatures have been raiding the Dale from the north and west.

### □ Tavern Tale 22

The Zhentrim mages respect only those who are as smart as they are.

### □ Tavern Tale 23

Zhentil Keep covets the Daggerdale because its the best land in the Realms.

### □ Tavern Tale 24

Dragons have been seen flying overhead. They also infest waterfalls along the river Tesh.

### □ Tavern Tale 25

The city clerk's been depressed ever since Tyranthraxus was defeated. She hasn't had any commissions to hand out.

### □ Tavern Tale 26

Dragons have been heading south for weeks. Hopefully far to the south.

### □ Tavern Tale 27

Moander once crawled to the south of here, made a swath called Moander's Road.



# ☐ Tavern Tale 28

Two ships have been lost travelling to Shadowdale. The river's gotten very dangerous.

### □ Tavern Tale 29

A thief in a purple vest has been raiding the rich houses. She's escaped with the help of a hammer-wielding cleric.

### □ Tavern Tale 30

The Knights of Myth Drannor fear some creatures that can lure people willingly to their deaths.

### □ Tavern Tale 31

Halflings are all thieves.

### □ Tavern Tale 32

Dark Elves have been passing through town. Their equipment always radiates magic.

### □ Tavern Tale 33

Zhentil Keep is hiring mercenaries — or rather several factions are each hiring their own forces. They've also had trouble from an ex-councilman from Phlan.

### ☐ Tavern Tale 34

Crazy people, with green robes, have been wandering the countryside, especially to the south.

### □ Tavern Tale 35

Zhentrim forces are gathering in Teshwave, perhaps they will march on Shadowdale or Dagger Falls.

### □ Tavern Tale 36

A friendly village of centaurs is hidden in the forests to the south.

### □ Tavern Tale 37

King Azoun of Cormyr is hunting for his wayward daughter in Tilverton.

### □ Tavern Tale 38

I heard that Dimswart the mage has joined the Zhentrim. Who'd of imagined it.

### ☐ Tavern Tale 39

Fzoul is sending specially trained terror teams to harass Yulash. I hear that he's looking for mercenaries for special training.

### □ Tavern Tale 40

Its been lucky that Zhentil Keep is looking westward for expansion. At least they're a check against Hillsfar.

### ☐ Tavern Tale 41

Something huge and skeletal has found a lair to the south.

### ☐ Tavern Tale 42

If you don't want to get into trouble with the Zhentil Keep soldiers, you have to act real humble.





**Mysterious Wand** 

### ☐ Tavern Tale 43

Some walls and floors are dangerously shaky after Moander's rise from The Pit.

### □ Tavern Tale 44

Red wizards like creatures of fire. Cold attacks are often the best defense.

# ☐ Tavern Tale 45

Cultists of Moander are starting to roam the area again.

# □ Tavern Tale 46

The Elven Court is guarded by a force of knights. They're trying to keep something in, not keep people out.

### □ Tavern Tale 47

A party of insects was seen heading into the forest, heading for Myth Drannor.

### □ Tavern Tale 48

The Temple of Bane employs beholders to discipline their priests. They also have an entire corps of the critters to destroy major enemies.

### □ Tavern Tale 49

Voonlar's been building up troops again. Glad they have rotten commanders.

### ☐ Tavern Tale 50

That crazy halfling running around here thinks she's a bard. She sings OK but she ain't as good as Zazania Swallowtounge.

### ☐ Tavern Tale 51

A black ship with a large crate came

from Mulmaster — Bane's highest temple. The Inquisitors are probably in town.

### □ Tavern Tale 52

The release of Moander from the Pit was a plot by Zhentil Keep.

### □ Tavern Tale 53

If you're polite and respectful to a Bane priest, they have to be respectful back, no matter what they really think.

### □ Tavern Tale 54

Dragons have been seen flying near Hillsfar. Something's happening in the south. Also creatures have been accumulating near Dagger Falls — some ancient caverns have been reopened.

### ☐ Tavern Tale 55

The Cormyr representative was preparing to leave after hearing the king found his daughter, but he was called back because she escaped again.



# □ Tavern Tale 56

Green robed cultists have been seen around the Pit. They must be pining for Old Moldy.

### □ Tavern Tale 57

The city guard is pulling out away from the Temple. They don't want to get caught in a crossfire.

### □ Tavern Tale 58

Voonlar hopes to build an arena for criminals, like Zhentil Keep has.

### □ Tavern Tale 59

A young woman with a purple sash stole the crown jewels from the ruins of the Yulash palace. Rode through the gate and escaped with a man.

### ☐ Tavern Tale 60

Huge shapes have flown over the forest, heading south.

# ☐ Tavern Tale 61

The Stojanow River valley is being converted to farms again. The pyramid is now used as part of the irrigation system.

# ☐ Tavern Tale 62

The previous high priest of Gond, Gharri, was Princess Nacacia's lover for while.

PN 3071 (B) 6/30/94 REV.