


# Solutions Manual

Writers: David Selle & Jerry Luttrell
Layout & Design: Shawn Bird & Roger Smith
Managing Editor: Jerry Luttrell
Publications Manager: Lynne Tunstill
Special Thanks: Rhonda Conley & Dale Tendick


# TABLE OF CONTENTS

THE MAKING OF WILLY BEAMISH	3
INTRODUCTION	
GENERAL QUESTIONS	16
DAY ONE	
Carbuncle School	18
Beamish House	22
DAY TWO	
Beamish House	28
Tree Fort	30
Slice of Life Pizza Parlor	31
Sloeffer Park	33
DAYTHREE	
Olde Towne	34
OK T-shirt Kiosk	35
West Frumpton	35
Local #409 Plumbers' Union	37
Golden Bowl Bar	37
DAY FOUR	
Tree Fort	
Tootsweet Frog Jump Contest	40
Humpford Mansion	42
Local #409 Plumbers' Union	49
Golden Bowl Bar	50
Humpford Sludge Works	51
OBJECTS	58
MAPS	
Carbuncle School	63
Beamish House	64
Willy's Neighborhood	65
East Frumpton	
Olde Towne	
West Frumpton	
Humpford Mansion	
Humpford Sludge Works Map	
NOTES	71
NEED MORE HELP?	72





Hi! I'm Willy Beamish. For the next few pages I've been assigned to walk you through the process used to make my cool game, The Adventures of Willy Beamish™. I wasn't totally excited about this 'cause it sounded an awful lot like homework, but it is a story about ME, so I guess I can put together something for my public. I mean, it IS pretty interesting stuff, involving some really interesting people. So, here goes...




In the beginning, I was nothing more than an idea in the mind of my creator, Jeff Tunnell (makes Jeff sound pretty important doesn't it?). And, I gotta say, some of those early looks were pretty far off base. I mean, like way off.... Can you imagine me with a punker hairstyle? Seriously NOT. Jeff and this artist named Sheri Wheeler (who worked with Disney and Filmation and a bunch of other animation places) must have played with my image for months before they finally decided on the Willy we all know and love. I was short, tall, fat, skinny, and just about everything in-between before this sleek




picture of coolness that you see today finally came to life. Pretty frightening to think what I might have turned out like! Anyway, once they'd brought me to life on the drawing board, Jeff and Dynamix's team of animators

and artists had to figure out what to do with me. It might sound kinda stupid at this point, but what Jeff wanted to do was something no one had ever done before. He wanted to create an interactive cartoon on the computer.




I mean, we're not talking Pak Man or Nintari here! Jeff was going for the big-time stuff like what's on Saturday morning cartoons. Now, don't get me wrong. Jeff and the guys at Dynamix had done some pretty cool stuff on the computer. Rise of the Dragon™ was really neat with all the mutants and everything. And Heart of China™ was pretty cool too, although I would have made the girl a brain-sucking alien or something. But with me, they were talking about something TOTALLY different. Personally, I didn't think they could pull it off.... Just goes to show what I know about techno-dweeb stuff like




programming and art! Anyway, what they had to do was find a way to combine the techniques used in classical animations (you know, really classic stuff like Snow White, The Little Mermaid, Mutant Space

Rangers) with computer animation. With the help of some really top-notch animators (Pat Clark, Sheri, René Garcia) and the technical geniuses in Dynamix's art and programming departments, here's what they came up with.



First, everything had to be storyboarded. That means that each and every scene was drawn in rough form before the actual animations or background paintings were completed. Second, the approved storyboards were drawn in pencil. Now, for backgrounds, the pencil drawings were painted and then scanned into the computer using a color scanner. For animated cels, like a sequence of me walking across a room, the cels were done by hand in black and white, scanned into the computer and then colored using a computer paint program. Once the background paintings and




animation cels were in the computer, computer animators assembled the pieces to make a complete scene. That's BASICALLY how it works. Now, I've left out a lot of the brain-stretching stuff, like how they assembled animated sequences so they flowed together. Or how the programming smart guys modified the Dynamix Game Development System so that it would show me on screen. Now THAT stuff was tough.

Anyway, I've left out some very important people from this story — the two writers that put those really excellent words into my mouth and brewed up the



Tony and Meryl Perutz. These two were big muckity-muck types from Hollywood. Tony had worked WAY up in NBC television, and Meryl had worked for really neat people including Family Home Entertainment and Dic (the guys who make those cool Saturday morning cartoons). Tony and Meryl came in pretty early-on to work with Jeff on my game. While all of the artists, animators and programmers were



busy putting the pieces of my adventure together, Tony, Meryl and Jeff worked on dialog, puzzles, and character backgrounds. Their writing was truly the best and I think they added lots of class to the Dynamix team, although I don't think I'd tell Jeff that. He might want to renegotiate my contract for sequels or take away my Nintari key!



So, that's about it! Working together, the Dynamix team of artists, animators, writers, programmers and designers built one of the coolest adventures that computer dudes have seen in a long time. It's been a pleasure working with them and I promise not to forget all the "little people" when I hit the big-time and can kick back in a life of leisure. Hope you liked my little report! Now I've got to go practice Nintari for next year's championship. Stay cool!

Willy J. Beamish

## INTRODUCTION

#### Welcome to the world of Willy Beamish!

We hope you have as much fun playing this game as we did creating it. Willy Beamish is an interactive adventure which allows you to follow multiple-solution paths to resolve the game. If you have a problem that isn't mentioned here, feel free to contact us.

### Dynamix/Sierra at (209) 683-8989, 8 a.m. - 5 p.m. Pacific Time U.K. Customers call: (44) 734-303171

The whole point of playing Willy Beamish is to discover puzzles and find the solutions to them in a limited amount of time. However, some puzzles may be extremely well hidden, or so arcane that you haven't any idea where to begin. Or this may be your first experience with an adventure game. Don't feel bad if you occasionally get stuck.

#### How to use this Solutions Manual

When you get stuck, look through this manual for a question similar to your problem. Since the hints are organized from "slightly helpful" to "Here's a big clue" to "Smack! Here's the answer!" you should read them individually and in sequence. Place your "Adventure Window Card" over each answer to read it.

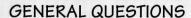
#### How NOT to use this Solutions Manual

Use this book only for the hints you really need. It defeats the purpose of playing an adventure game if you simply read this manual cover-to-cover and learn all the answers. For those of you who choose to ignore this warning, we've thrown in a few red herrings to trip you up.


#### If you've finished Willy Beamish

Even if you've "won" the game, we're sure we can interest you in playing it again. There are several different ways to resolve Willy Beamish, depending on the choices you make. You may want to go back and try some different approaches to the puzzles and possibly arrive at a happier ending. You may also want to try some things just to see what happens.


If you enjoyed this game, try some of the other 3-D graphic-animated adventure games produced by Sierra/Dynamix like Rise of the Dragon: A Blade Hunter™ Mystery and Heart of China™. And, stay tuned for future Willy Beamish adventures! Good luck in your adventuring!

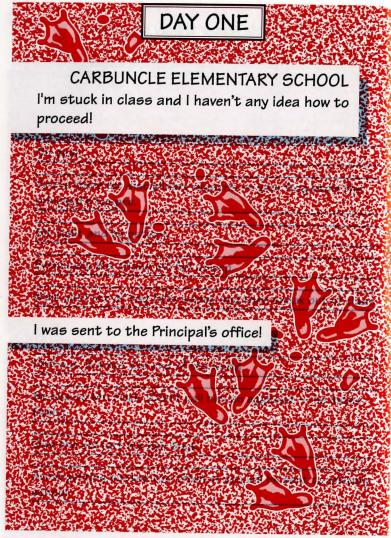


I can't figure this out. What kind of fun is this?





## What's the point of this anyway?



























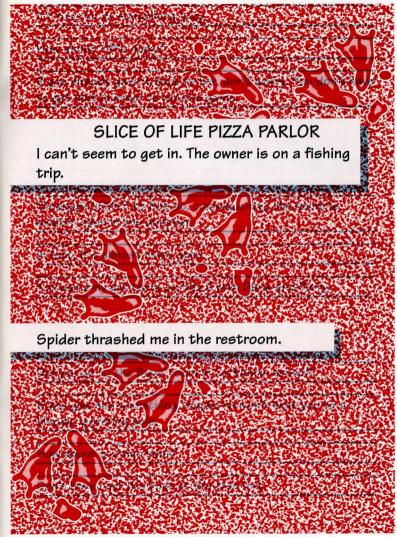








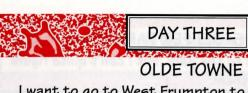
















I want to go to West Frumpton to get an entry blank for the frog jump, but Gus won't let me on the ferry.





I got busted for messing around in the fountain.

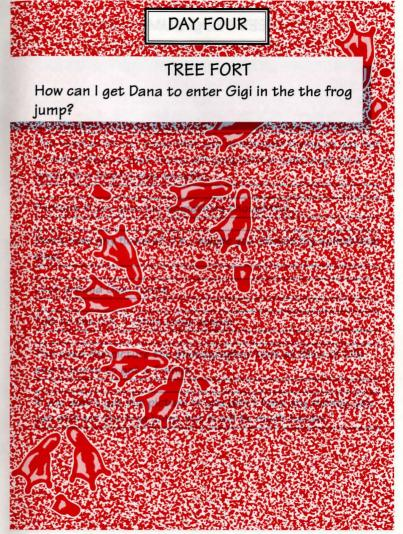





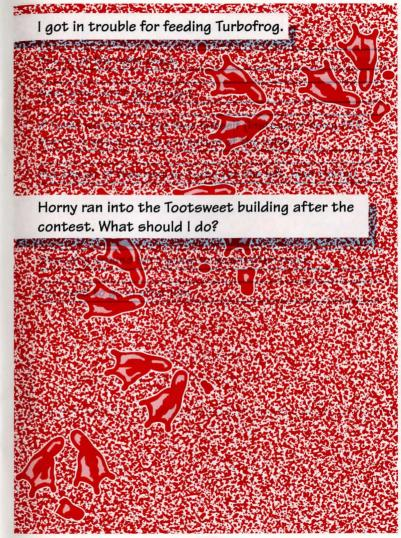






















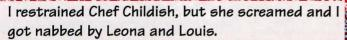





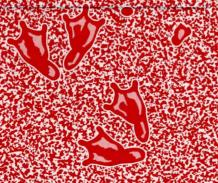
<del>|</del>4



































I'm dazed and confused in the Tub-Tray Tram tunnels. I died, Frumpton got sludged, Humpford World was built where my home used to stand and the evil Leona and Louis triumphed over good.




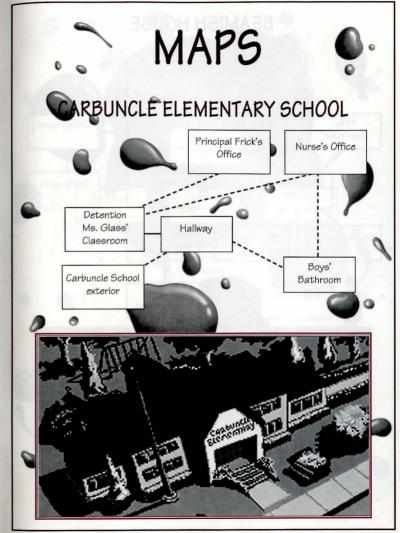


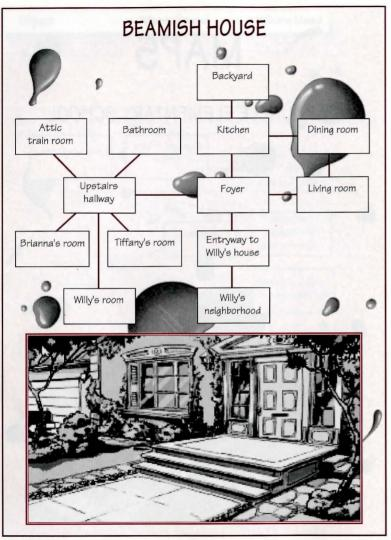








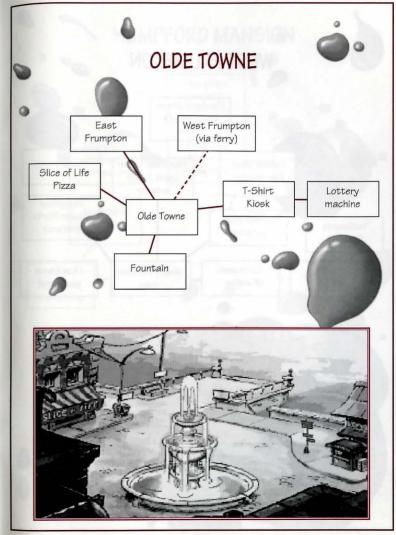


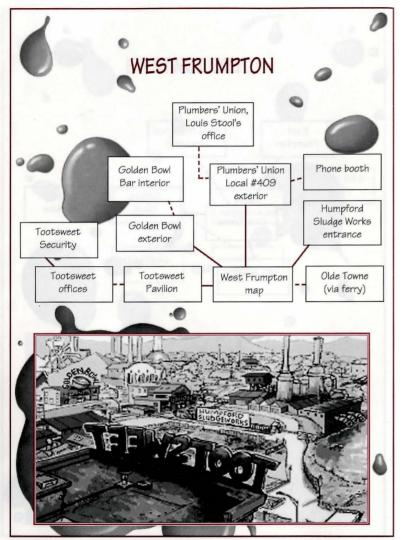





















# Need More Help? Call the Sierra/Dynamix Automated Hint-Line System

You may reach the hint system by dialing: 1-900-370-KLUE. Our California customers need to call: 1-900-370-5113. U.K. Customers call: touch-tone phone: (44) 734-304004. U.K. Customers call: non touch-tone phone: (44) 734-303171.

All hint questions MUST be directed to the previously mentioned "900" numbers. NO hints will be given on our Customer Service lines. Hint service is available 24 hours a day. In the U.S., the charge for this service is 75 cents for the first minute and 50 cents for every additional minute. Long distance charges are included in this fee. Callers under the age of 18 must get their parents' permission before calling the hint-line.

If you have a modem, you can access Sierra BBS to get hints, downloadable demos, catalogs, etc.

U.S. Customers call: (209) 683-4463 U.K. Customers call: (44) 734-304227

All other questions will be answered by calling our new U.S. Customer Support number: (209) 683-8989. Please note: ALL hints must be obtained by dialing the above "900" numbers listed above. Our U.K. Customer Support number is: (44) 734-303171.

ABSOLUTELY NO HINTS WILL BE PROVIDED THROUGH OUR CUSTOMER SUPPORT LINES.

Thank you for buying Dynamix products!

