# HUNTER.

HINT BOOK

#### Introduction

Greetings *Manhunter*. Are those Orbs getting you down? Are you lost in New York with no place to go? Cheer up! With this handy little book you'll be covering new ground in no time - but first, some background.

As you make your way through *Manhunter*: New York, you will learn what the evil orbs are up to, discover secrets of the underground human movement and find yourself on the trail of a deadly killer. To make progress in *Manhunter*, you will do, use, or find things at various locations. Sometimes the solution is obvious - you would naturally use a crowbar to open a stuck window. Other solutions have clues in other parts of the city. Keep your eyes open. Search each location by moving your marker over every object that you see. If you get stumped, travel to the other locations in the city. The clue you need may be across town.

There is no score in *Manhunter*. If you make it to the end of the game, you've won. This hint book will get you through to the end. If you have a problem that isn't covered here, feel free to contact Sierra's Customer Support Department at (209) 683-6858.

#### How to use a hint book

If you reach a point where you can't go any further, look through this book and find the day that you are in and the location that you are at. Color the answers under the location in sequence. Hints progress from mildly helpful to a direct answer. It's best to read them individually, and in sequence. Be sure to read only those hints you really need.

#### How not to use this hint book

The Orbs will not like it if you just scan through the book coloring away all the answers! You will lose a lot of enjoyment (and sleepless nights) in discovering the game. Read only those hints which are absolutely necessary, and as few of those as you can.

# If you have finished Manhunter

After you have "won" the game, we invite you to check out the back of this book. It contains more interesting information. But be very cautious using this section! Don't even look at it until you have actually seen the end of *Manhunter*.

Thank you for purchasing *Manhunter* and this book. If you like this kind of game, let us know. Remember, the Orbs are watching you!

Dave, Barry and Dee Dee

Day 1
I've watched the tracker so now what do I do?
Bellevue Hospital
I see the front of the hospital, what do I do now?
Took the none of the hospital, while to the hospital
I went through the hole in the wall, now what?
the marker around the severe. When it goes ever
Type of the dynamic of the screen.
marker over the cadaver's toe.
assign the marker over the cadaver's face.

I am outside the hospital again and I am not going back inside. What do I do now?

ou could travel to the next rocation the target went to (Trinity

# **Trinity Church**

1 traveled t	to Trinity Churc	cn. How do 1	get inside?	
I am inside	e, now what?			

#### Flatbush Bar

I am standing in front of the Flatbush Bar in Brooklyn. What do I do now?

Position the marker over the door and press **ENTER** inside. Be careful, danger lies ahead...

I am inside the bar, now what?

element the market man the value of a serious MENTER

There is a big bartender dude staring at me and I have a knife. What now?

you need to prove your worth to the 2000 and the knille

The object is to get one knife in each finger gap without hitting

OK, I won now what is going on?

Watch closely as he gives you the secret signal.

You have now proved your worth and can play the video game without interruption.

I've played the game and won. What do I do now?

in outside and travel to the next location that your suspect went

I'm at the entrance to the park (the Triumphal Arch). What now?

ration the marker between the arch and it will change to an uprow. Press SENTERS

I'm at the restrooms now. What do I do here?

inside and check things out

Gosto the stall that the target went to, (The last one in the lady room.) Sit on this commode.

I'm sitting on the right commode, so what?

There is something you should do now. Can you figure out who is is?

Remember the secret code that the bartender's

lands three torses.

Now I seem to be lost in the sewers! Help!!

hat you need is a map.

you've seen the map to the sewer already, why don't you use it

man to the sewer mate! You start in the same spot as the man in the man game starts, before you find your way to the end, go to verywhere in the maze where there is a magic expanding a region of the square location you will find a keycard. You should have 12 keycards when you get to the end of the maze.

I found my way out of the sewer and I've got 12 keycards. What do I do now?

that is that shiny thing on the dock?

Position the marker over the shiny thing on the dock. When it

What is this, some kind of medal?

It is called a medallion. Position the marker over it and press

Where do I go from here?

out the cave by pre-

What you see in the distance is your cloe as to where you sho next.

The ferris wheel that you see in the distance is at Coney Island.

Travel to Coney Island.

### Coney Island

I am at Coney Island, what do I do here?

gut they was place you can be here. Can you find at

Position your marker over the booths on the left. When the

So I have played all the booth games, what do I do next?

Libere is definitely something you should do

Don't those be work dolla look (annihar)

Remember the instructions to the video game in the bar, "

you was pass one three mage squares that three balls is thought and the control of the control o

Knock over the third doll on the top shell, it nen the second do on the second and finally the fourth doll on the bottom shell

The huckster keeps looking at me after I knock over the secret combination. What is that about?

low him what he wants to see!

and show have the modalition, he will know that you are a

### Day 2

I've watched the tracker for day two, what now?

Travel to the first place your target was at (Grand Central).

#### **Grand Central Terminal**

Here I am at Grand Central, what do I do?

destion your marker over the activity at the lower left of a

check out the activity and then travel to the flext place went (the Wretehed Excess in Greenwh

#### Wretched Excess

I'm trying to get inside but the blue dude won't let me!

open MAD (press C), select info and type in Louis Redman

You will have to find another may to get hiside

control your marker over the alley and press "ENTER"

forward but be alert, danger is near,

I've made it past the first three punks but the fourth one gets me every time. What do I do?

whenever he raises it, duck down. When you go forward, save your game so that if you do get killed, you don't have to stan from the beginning.

I'm inside now but I don't know what to do.

the larger than the state of th

Which one is the target you are tracking? Think about a smitute and if you can't figure it out. I'll tell you.

The members of the larger way are tooking for just ran here off the streets to bade after our king into Grand Central Terminal. If you still con't figure it our, look at the next answe and we will still it out for you!

The target is wearing the brown robe. Get ready to grab the serviced that she drops!

I am outside the Wretched Excess again, what do I do now?

You should have 13 keycards now. If you only have 12, go back inside and get the last one.

If you have 13 keycards, open MAD, Select Tracker. Tag the second target by positioning your marker over the middle target and press SENTER.

#### Vend-o-Deli

#### What do I do at the deli?

Go inside and local at the bulletin boards. Which note did y target leave?

a will soon dravel to Control Parks

#### Central Park

I keep dying at the park, what gives?

There is only one safe path through the park.

Park that was enclosed with the game. Put an X at every spot that they step at. Close the computer and use your map to find y

to color the following pictures to find the correct path. Be sure to take the crowbar when




















## I found another corpse, what should I do now?

Position the marker over his head and press SENTER

Position the marker over his forehead.

Back up.

Position the marker over the staff on the ground next to the bedy and press SENTER

Notice the name on the handkerefuel (H: Osborne). Also notice the name Anna.

Back up.

Notice the ward she corpse tried to write on the rock.

What he fried to write on the ruck is the last name of his

What do you think is his first name?

he answer is on the data card. Select Data Card from layer

all stumped? I would say that the murderer is trouble.

i- trouble.

Phil is the murderer's first name and his last name is contained.

a look at the sign at Strawberry Fields. Go back and look ain.

#### Vend-o-Deli

I traveled back to the deli but now what?

Go to the bulletin bon d that the suspect went to. If you forgot, use the tracker to proles that scene.

t was the bulletin haird nearest the back wall. Go there and find he note that H. Caborne left

this the only note that is signed on a rate of standard with a

ne dead man in the peak is that very several entropy in the larger was a shormer. Anna 'Oscaria as harver, it will and the target was recked on day 1.

# I'm still a little confused. Who are Anna and Harvey?

She is the one that set the bomb at the hospital to see what was going on inside. Then she hid semething at Trinity Church. She went to the Flathash has to come its made to the part of the sewer medallion on the dock before leaving as near medallion on the dock before leaving as near the next night. Anna, her husband Harvey and someone else toke into Grand Central to steal a maintenance robot. Then they split up and Anna went to the Wretched Excess to hide. That is she knocked you out. Then as personed home (W. 828th).

tenewhile, Harry went to vend-o-dell to put a note on the who is bourd. Here he met up with Phil who is thought was a send Phil who have be murdered him.

So what do I do now?

Open MAD and select Tracker, At Grand Central, tag the third tarset.

then the third target gets to the American Museum of Natural History, trace his path on the diagram of the museum that is on map that was exclosed to the game. Travel to Harvey and on W.

#### W. 82nd

Here I am at W. 82nd. Should I go inside?

Yes! Go inside and position the marker over the sack on the floor,

and a succession on the back wall by the door.

Position the marker over the body and press "ENTER". It looks like Phil got here before you!

I've seen all I want to see here! Where to now?

ravel to the museum.

15

I am at the museum but how do I get in?

ing to do a particle when

But the back doors are locked!

a use a key to come and you have a borne a partition.

apartment.

apartment.

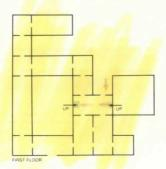
apartment.

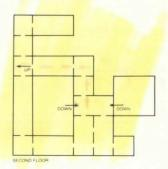
I'm inside but which way do I go?

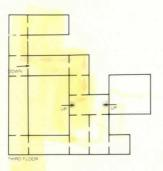
have drawn it on the diagram of the museum that is on the con-

Or you can color the following diagram.

# American Museum of Natural History









I found my way to the big wooden door. How do I get through here?

you must have something you could use to move that heavy

something you found in the park?

clast Crowbus from Inventory

How do I keep from losing my head?

he creature thinks you are the long for the orbs.

daybe you could show him so coming that would make him think or are friendly.

w the creature the Medallion

I got the big door open, should I keep going?

· forward until you got to s.14.

Well, I found the stolen maintenance robot, what a mess! How do I get out of here?

ou'd better look around before you go!

work in the diagram on the blackboard

are at the dead man's arm.

Take the module and draw a picture of the tattoo un-bit

Select Travel.

#### Summary

the street in the control of the module that was inside it. Then, the dead man in the module that was inside it. Then, the dead man in the museum took the robot to a secret room of the end of the module that up with him, he was to the module that up with him, he was to the module and it blew up.

Day 3
I've watched the tracker, what do I do now?
1 Greenwood Constery,
I've found the dead orb, what now?
And the state of t
to the tombstone that is at the end of the gr
n info become he or decreased. Reno Davis was the oct as in the control of the co
Trinity Church
I am back at the church. What's new?
the many configuration went to on day 1.
Constitue can be on the telt side.
So I am at the correct candles, now what?
the aller on the candles, use it!
in the particular to the parti

aght the three candles that are indicated by the tanco andle on the top shelf, the third candle on the middle shelf, the tank can be used to us the bottom shelf).

Aha, I've for	and the secret compartment, what do I do now?
to the unit	ole.
Mostop the the	ee symbols as 12 for a fire trefet companyings
	Theater in Times Square
How do I ge	t inside the theater?
	guest the position of the section of
existing the control of the control	marker over the treat door to the theater and p
I am inside th	ne theater now, which way do I go?
Go through th	e office door or the table to the
Now I am ins	side the office, so what?
de garaga	alians over the control pictures on the additional

one marker over the big picture on the left side of many h wall and press SENTERS. Then press SENTERS again I found the hidden safe but I have no idea what the combination I can't figure out the combination to the first picture! is. Abdul's Pawn Shop Should I go inside Abdul's Pawn Shop? It looks dangerous! I can't figure out the combination to the second picture! I've found Abdul but I keep losing my head. What am I doing wrong? I am in a dark corridor, what now?

I can't figure out the combination to the third picture!

and the same to the lead to		The state of the s
The three		I've seen all I want to of this cadaver, where to now?
	Î	
er to 264.	1	Phil keeps murdering me. What am I doing wrong?
I can't figure out the combination to the fourth picture!		
here are those numbers in this combination		and the property of the state o
		I finally beat Phil! What is my next move?
Control of the Color of the April 19 of		
THE COLUMN TWO IS NOT		
Should I go near the dead body?		
	1	Theater in Times Square
Lee P on his forehead, Looks him 1 his his con-	ij	Here I am at the theater again. What should I do?
or at his lapel.		A time and a proper of a special control of the second of
23		24

and type in the case (PATTER)	the party of the control of the cont
- miking)	sidn't his so it says age - 10 -
The Empire State Building	The spice words for the formation on these sites are stated to the spice words. Try to figure out the local
I am in front of the Empire State Building. How do I get inside?	helm work of the season of the last of the line work of the last o
	What are the four sites and what are the correct settings?
	umans in a food source! Assign the guard robot hall security
I'm in front of the computer but it doesn't seem to be working. What do I do?	Remarks, marrey's note that he wrote after breaking incomes
what do I do?	Gamma is the Statue, of Liberty. This is where the ords are generating the red gas that colors the swy, makes it easier for the orbs to breath and makes humans sluggish and easier for the orbs to control. Assign the guard robot to Green Parint
	Delta is the Empire State Building. It houses the Orb Alliance's Main Computer.
I give up, what's the password?	OK, I am done using the computer, now what?
The mounts is UCUCC.	taked Qu'r wall you had not been the redwarf and an
25	26

# What do I do with this Signal Tracking System? I've watched myself use Phil's computer and then saw myself go home. I don't want to be transferred to Chicago (and end up like Reno Davis!). I need to do something quick. Help!

# Harry's Apartment

I am at Harry's apartment but haven't found anything useful.

nap of Hor	
the result of the party of the same of the	
The state of the s	
and the state of t	
A second contract of the second contract of t	

# **Bellevue Hospital**

Where do I go at the hospital?

to made the same way you to be seen that properly, the roles and sould be a

Now I am stuck in a room with a big pile of bones! How do I get out of here?

printing the marker over the air vent a

I am outside the hospital again. Where do I go now?
Grand Central Terminal
I am in front of Grand Central, what now?
and the complete more are you point a get through
Stable Personal Consultation of the State of
The vent is open, is it safe to go inside?
I am looking at the ship's cockpit but nothing seems to be
working.

	I am ready to bomb some
I've died more times than I care to count, what is the right thing to do?	List four targets are the about when you used Phil
I've taken off but can't find the exit.	ar four targets are:  1. Alpha: Bellevue Hospiexperiment on using horbs are concentrated their Grand Certain are a cred here; includes  3. Gamma: Status of Litred gas that may pollu
In the Spaceship	Consider it located
I saw Phil take off in his ship and I'm in the cockpit of my ship. What do I do now?	duling Crand Central S
	to my and qualcus as

# Ready to Bomb

I am ready to bomb something but don't know what to bomb.

ar four targets are:

1. Alpha: Believue Hospital. The orbs are using the hospital to experiment on using humans as a food source and most of the orbs are concentrated here.

1. Beta: Grand Cerval Lemmin I. The orb fleet of the orbs are sered here; including the mother ship. (Remains the dell, "We saw the mother.")


3. Gamma: Statue of Liberty. This is where the orbs make the red as that by pollute the attack of the orbs make the red as that by pollute the attack of the orbs make the red as that by pollute the attack of the orbs make the red as that by pollute the attack of the orbs make the red as that by pollute the attack of the orbs make the red as that by pollute the attack of the orbs make the red as that by pollute the state of the orbs of the orbs.

# THE END

# AFTER THE END

This section contains information about things you may not have seen while playing the game and other useful information.

After "the end" of the game, did you try:



# Location of useful objects and information:

Module A: period vicinities or at Tring, China use B the coad man's hand in the museum.

partment
the control ranel in Bellevine Hospital.



#### WALK THROUGH

Don't color the following area unless you have finished and want to learn the most efficient way to complete game or unless you've given up because you think the game is too hard and just want to be led through it. It is more fun to use the hint section first but this way is faster.

Note: Usually the spacebar will work in place of ◀ENTER►.

Watch the title page sequence. (It will repeat when done.)

Press **▼**ENTER **►** to begin the game.

# Day 1

After the orb stealer in your press -SENTERS.

Watch until Manhanter opera emplace and ALERT is on the acreen, Press SENTER

he yellow tarnet is the person that you are tracking. Always watch where targe

Wall the target until the tracker ends. From SENTER to return to the main menu to

Oper the target makes the located, what will become back and see the target on the city may have a voice to the city may be seen to the city may be se

one you are looking at the most map, Locations that you are estimated to travel to and med by a blinking square. Your oursest location is causaled by an X. The blue/red circu

Any the present on multi it hits the best or of the screen and it will flip to the next map. You the factor of opinal blinking. Position the marker ever the hospital blinking. President the marker ever the hospital blinking.

from: You are asshorized by the orbs to travel to locations that your targets go to in the traand any address furnished by the Info system.

Now you are only ling in front of Lelicons Maspital, Position the marker near the bottom viels wall and the fill not be a nature of test AENTER.

Here is where your times blow is hote in the wall of the hospital. Press ARTHER worlds.

salaun the marker over the front door of the bar and press SENTERS.

When it is time to enter the name of the person you are tracking, type anything, you


### Day 2

Day 2 begins like Day L. You'll get your assignment, open MAD and worth the Tracker. Position the marker over the vent at the left bottom, press MENTER ... When you get close enough to an alley purb, press the Soucebar to hit him. when she hits you with her prose, a beyond will fall out of a Quickly position the much you are curside again, select MAD, School Treemerical over the diver and press - UNTER ...

ette board and read it. Select MAD from investory. Watch as the targets go to Strawberry Fields at Central Park When it zooms in closer, which closely as the targets exact from the left center of the acrees Then they turn right and go between two trees. The targets went through the two trees on the right. But defere you do that, according the man over the sign and press MENTER In-Press -ENTER > to back up. Press -ENTER - after the warning message

the marker over a balletin board and read a. Position the marker over the other

# Day 3



# Day 4

